



VICTORIA UNIVERSITY
MELBOURNE AUSTRALIA

Dietary nitrate supplementation in cardiovascular health: An ergogenic aid or exercise therapeutic?

This is the Accepted version of the following publication

Woessner, Mary, McIlvenna, Luke, Ortiz de Zevallos, Joaquin, Neil, Christopher and Allen, Jason (2018) Dietary nitrate supplementation in cardiovascular health: An ergogenic aid or exercise therapeutic? *American Journal of Physiology - Heart and Circulatory Physiology*, 314 (2). H195 - H212. ISSN 0363-6135

The publisher's official version can be found at
<https://www.physiology.org/doi/10.1152/ajpheart.00414.2017>
Note that access to this version may require subscription.

Downloaded from VU Research Repository <https://vuir.vu.edu.au/36345/>

Dietary Nitrate Supplementation in Cardiovascular Health: An Ergogenic Aid or
Exercise Therapeutic?

Mary Woessner, MS.^{1, 2}

Luke C. McIlvenna, MS.¹

Joaquin Ortiz de Zevallos, MS.¹

Christopher Neil, MD, PhD^{1,2}

Jason D. Allen, PhD.^{1, 2, 3}

¹ Clinical Exercise Science Research Program, Institute of Sport, Exercise and Active
Living (ISEAL), Victoria University, Melbourne, Australia

² Western Health, Melbourne, Australia.

³ Department of Kinesiology, University of Virginia, Charlottesville, VA 22904

Corresponding Author:

Professor Jason D Allen, PhD

Department of Kinesiology, University of Virginia, Memorial Gymnasium,

Charlottesville, VA 22904,

(jason.allen@virginia.edu)

Abstract

Oral consumption of inorganic nitrate, which is abundant in green leafy vegetables and roots, has been shown to increase circulating plasma nitrite concentration, which can be converted to NO in low oxygen conditions. The associated beneficial physiological effects include a reduction in blood pressure, modification of platelet aggregation and increases in limb blood flow.

There have been numerous studies of nitrate supplementation in healthy recreational and competitive athletes, however, the ergogenic benefits are currently unclear due to a variety of factors including small sample sizes, different dosing regimens, variable nitrate conversion rates, the heterogeneity of participants' initial fitness levels and the types of exercise tests employed. In clinical populations, the study results seem more promising, particularly in patients with cardiovascular diseases who typically present with disruptions in the ability to transport oxygen from the atmosphere to working tissues and reduced exercise tolerance. Many of these disease-related, physiological maladaptations including, endothelial dysfunction, increased reactive oxygen species, reduced tissue perfusion and muscle mitochondrial dysfunction have been previously identified as potential targets for NO restorative effects.

This review is the first of its kind to outline the current evidence for inorganic nitrate supplementation as a therapeutic intervention to restore exercise tolerance and improve quality of life in patients with cardiovascular diseases. We summarise the factors that appear to limit or maximize its effectiveness and present a case for why it may be more effective in patients with CVD than as ergogenic aid in healthy populations.

Introduction

Nitric oxide (NO) is a diatomic, lipid-soluble gas, implicated in numerous physiological functions including neurotransmission, immune defence, blood flow regulation, among others. In the presence of oxygen, NO is produced by the vascular endothelium via the oxidation of L-arginine to NO and L-citrulline by endothelial NO-synthase (2). NO bioavailability is a balance between its rate of production and subsequent rate of consumption via various biological signaling pathways and chemical reactions. Vascular NO bioavailability has been shown to be essential for cardiovascular health and a reduction in the ability to produce NO by the vascular endothelium is an early event in the process of atherosclerotic lesion formation and is associated with cardiovascular risk factors (41, 42, 218), diabetes (50) and established cardiovascular disease (155). This dysfunctional endothelium limits eNOS-dependant therapeutic strategies to increase vascular NO bioavailability, and approaches utilizing NO-donor compounds have been limited in their clinical applications primarily due to their systemic vascular effects often resulting in hypotension.

The short half-life of NO makes it difficult to measure directly in vivo human models, but its expression has previously been shown to be directly proportional to plasma nitrite levels(4, 179), suggesting nitrite may be a measurable reflection of vascular NO bioavailability. Despite decades long knowledge that nitrite acts as a vasodilator at supra-physiological (micromolar) concentrations(70), it was regarded within biological systems as an inactive “NO-sink,” which was ultimately excreted by the kidneys. Recently, nitrite (along with S-nitrosothiols(213), N-nitroso proteins and iron-nitrosyl complexes(178)) have been shown to be reduced back to NO under hypoxic conditions (134). This indicates a discrete yet complimentary system to

oxygen-dependant eNOS production, which may enable vascular NO bioavailability across the oxygen gradient. Furthermore, it suggests conservation of NO and an endocrine-like function where delivery via plasma nitrite may target specific tissues with low oxygen concentrations. Consequently, mechanisms to increase plasma nitrite may be particularly useful in conditions associated with tissue ischemia, including some cardiovascular diseases pathologies and specifically during a physiological challenge requiring an upregulation in tissue perfusion such as exercise.

Inorganic Nitrate Supplementation to Increase Plasma Nitrite

Inorganic nitrate supplementation has been shown to be a simple, non-invasive means of exogenously increasing plasma nitrite concentration and, consequently, NO bioavailability(132, 133). Inorganic nitrate is found in relatively high concentrations, approximately 250mg per 100g, in green leafy vegetables such as kale, cabbage, lettuce, rocket, spinach, and beetroot(95). It is important to note that the exact NO_3^- content of these vegetable sources can vary depending on growth environment, geographical location and how they are treated(194).

Oral supplementation with inorganic nitrate works in a two-step process (Figure 1) whereby following consumption, nitrate is rapidly absorbed in the small intestine and enters circulation. While a majority (~75%) is subsequently excreted by the kidneys, approximately 25% becomes highly concentrated in the salivary glands (up to 10 times the plasma concentration)(211). When this nitrate is released from the salivary glands, commensal oral bacterial on the dorsal surface of the tongue reduces nitrate to nitrite(60). The nitrite is then swallowed and absorbed into circulation via the intestinal tract(23, 135). Due to this two-pass process, plasma

nitrite concentrations take approximately 2.5 to 3 hours to reach maximal levels (~200 to 400nM), following a single dose of inorganic nitrate. The half-life of nitrite appears to be approximately 6 hours(100, 143, 146, 233, 244). Chronic nitrate supplementation can maintain elevated nitrite levels continuously and helps to avoid the short-lived bolus effects of direct oral nitrite administration (228, 245).

The circulating plasma nitrite can then undergo one-electron reduction to NO by numerous nitrite-reductases including deoxyhemoglobin(54), deoxymyoglobin(204), mitochondrial enzymes(157) and chemical acidification(249). In this way, inorganic nitrate acts as a targeted supplement, whereby the resulting nitrite is reduced to NO in tissues with a low partial pressure of oxygen (PO₂) which may facilitate better overall distribution of the available blood flow and allow for greater oxygen extraction in those with cardiovascular disease (CVD) but also during exercise stress.

Inorganic Nitrate Supplementation in Cardiovascular Disease

Several pharmacological agents for CVD enhance NO signalling either via increasing bioavailability or inhibiting NO breakdown. The most obvious of these is organic nitrate (eg. glyceryl trinitrate) which acts via the rapid release of NO causing nonspecific arterial and venodilation and is subject to the development of tolerance. Another type is phosphodiesterase-5-inhibitors which are used in patients with erectile dysfunction and pulmonary hypertension(72). In addition, HMG-CoA reductase inhibitors (statins) and angiotensin-converting enzyme inhibitors/receptor blockers indirectly increase NO bioavailability(162).

Currently several countries recommend dietary interventions high in inorganic nitrate for patients with cardiovascular conditions. For example, the Dietary

Approaches to Stop Hypertension (DASH) dietary pattern(10, 192), which emphasizes fruits, vegetables and low-fat dairy foods, and includes whole grains, poultry, fish, and nuts can potentially contain up to 20mmol of inorganic nitrate per day(95). It is recommended by The National Heart, Lung and Blood Institute(196), The American Heart Association(11), the American Diabetes Association(21), and the Dietary Guidelines for Americans(227). High dietary inorganic nitrate intake has been shown to decrease blood pressure(71, 112), and lower the risk for heart disease(108) and stroke(107).

The most consistent applied clinical outcome from increased oral inorganic nitrate intake is a reduction in blood pressure. In 2006, 3 days of sodium nitrate administration (0.1mmol/day) was shown to reduce diastolic blood pressure (DBP) by 3.7mmHg in healthy volunteers(128). In 2008, Webb et al., demonstrated an acute dose of 22.5mmol inorganic nitrate via beetroot juice (500ml) reduced systolic blood pressure (SBP) and DBP by ≈ 10 and 8mmHg respectively(233). Furthermore, the drop in blood pressure was correlated to plasma nitrite concentrations and both changes could be abolished by interruption of the enterosalivary conversion of nitrate to nitrite. Since this study, similar benefits have been observed in studies of patients with hypertension(73). A double-blind placebo controlled study where 68 patients were given a 6mmol dose of inorganic nitrate, via 250ml beetroot juice, for 4 weeks, demonstrated significant reductions in clinic measured ($\approx 8/2.5$ mmHg), 24-hour ambulatory ($\approx 8/5$ mmHg), and home measured ($\approx 8/4$ mmHg) blood pressures(112). These reductions are clinically significant when it is considered that a 1mmHg increase in SBP is estimated to increase cerebrovascular incident mortality by 2% and a 1 mmHg increase in DBP may increase stroke mortality by 3%(162, 165).

Other documented benefits for CVD include increased endothelial function, (86, 126), reduced tissue loss following an myocardial infarction(38, 209) reduced platelet aggregation(184, 233), and attenuation of pulmonary hypertension(96). Recently, Bondonno et al.(25), showed that, after adjusting for other cardiovascular risk factors and lifestyle components, a higher dietary vegetable nitrate intake over a period of 14 years was associated with a lower carotid artery intimal-medial thickness and a lower risk of an ischemic cerebrovascular disease events in 1226 elderly women. Excellent reviews of other benefits of increased dietary inorganic nitrate supplementation for cardiovascular and metabolic health have been published previously(162, 181, 234).

Inorganic Oral Nitrate Supplementation and Exercise

During resting conditions, peripheral skeletal muscle tissues are usually adequately perfused, however, during exercise stress the increased metabolic demands of skeletal muscles can outstrip the ability to supply blood flow and oxygen causing a decline in pH and inter-myocyte and microvascular oxygen tensions(67, 185, 219). Given that nitrite is reduced in low oxygen and acidic conditions, this environment may be ideal to liberate NO and contribute to optimal matching of perfusion to metabolic demands.

In support of this theory, intravascular consumption of nitrite during physiological stress in humans was first reported by Gladwin et al., in 2000. They showed artery to venous nitrite gradients in the forearm of healthy subjects during L-NMMA infusion coupled with handgrip exercise(75). Similarly, our data in subjects with peripheral arterial disease (PAD) and documented endothelial dysfunction showed a net loss of plasma nitrite stores following maximal exercise stress. This was in comparison to

healthier counterparts with a functioning endothelium(3, 7).These studies allow us to speculate that, in the setting of a depleted or inhibited endogenous source of vascular NO during exercise-induced tissue ischemia, there is the potential for significant decrease in the circulating nitrite/NO pool, potentially in an attempt to normalize blood flow and oxygen delivery to hypoxic tissues.

In addition to increasing tissue perfusion, NO has been shown to have a variety of potential physiological benefits in exercising skeletal muscle beds (as outlined below) which may contribute to increasing exercise performance. They also suggest the ergogenic benefit of consuming inorganic nitrate may be optimal under conditions where the cardiorespiratory and musculoskeletal systems are close to or exceed their maximal capacity to transport oxygen from the lungs to the working myocyte.

In this review, we will outline the evidence for inorganic nitrate supplementation as an ergogenic aid and summarise the factors that appear to limit or maximize its effectiveness. We will present evidence that suggests inorganic nitrate supplementation offers a greater opportunity as a therapeutic intervention to partially restore exercise tolerance and improve quality of life in patients with cardiovascular diseases than as an ergogenic aid in healthy populations.

Inorganic Nitrate Supplementation and Exercise Performance in Healthy Subjects

The main physiological parameters during exercise that are documented to be influenced by inorganic nitrate supplementation include mitochondrial function(110, 148, 204), skeletal muscle contractile efficiency(18, 48, 81), and tissue perfusion/oxygen delivery(19, 66, 67, 113, 141).

a) Changes in Mitochondrial Function

A period of intense interest in the role of dietary inorganic nitrate as a potential ergogenic aid was initiated in 2007 by Larsen and colleagues' discovery that 3 days of dietary sodium nitrate supplementation resulted in a reduction in oxygen cost during submaximal cycling(130). These changes were observed following a relatively small dose of nitrate (0.1mmol kg^{-1} bodyweight day⁻¹) likened to that which is readily available from everyday dietary sources (~150-250g of green leafy vegetables)(132).

Prior to Larsen's discovery, the prevailing dogma was that oxygen cost (ml/kg/min) during sub-maximal exercise at a particular workload was fixed, with responses being almost identical within and between subjects(174). While it was understood that individuals with a period of training could become mechanically more efficient, the subjects in Larsen's study had no differences in training status, heart rate, or blood lactate between tests. They appeared to have become more efficient via changes in mitochondrial function.

In a follow-up study, the group investigated the effects of nitrate supplementation on maximal aerobic exercise capacity ($\text{VO}_{2\text{max}}$) during combined upper and lower body exercise. The results showed that nitrate supplementation resulted in a lower $\text{VO}_{2\text{max}}$ but an increased time to exhaustion(129). This occurred without changes in anaerobic energy consumption (measured by maximal ventilation), respiratory exchange ratio, blood lactate levels, or heart rate. They suggested that this may be due to not only improved muscular efficiency but a corresponding reduction in mitochondrial proton leakage(129). Further elucidating the potential mechanisms of dietary nitrate on exercise economy, Larsen showed

that reductions in whole body VO_2 occurred simultaneously with increased oxidative phosphorylation efficiency(127).

Others have shown that nitrite and NO signalling can affect mitochondrial function at several key steps in order to potentially match respiration to oxygen availability(22, 204-206). For example, during low oxygen conditions, nitrite has been shown to inhibit Complex I (NADH Coenzyme Q oxidoreductase) by S-nitrosylation leading to decreased mitochondrial reactive oxygen species (ROS) generation. Similarly, the reduction of nitrite to NO (potentially via deoxymyoglobin or xanthine oxidase) has been shown to specifically and reversibly inhibit cytochrome oxidase (complex IV)(34). In addition, peroxynitrite (ONOO^-) may inhibit multiple respiratory complexes under specific conditions(34). When oxygen availability is restored, these inhibitory mechanisms are reversed (NO is oxidized to nitrite) to resume ATP production, while inhibition of complex I is prolonged to limit ROS production(206). These mechanisms have also been implicated in nitrite mediated cytoprotection following ischemia/reperfusion injury(87, 206, 232). Interestingly, studies that have employed an NO-blockade approach to measure its effects on changes in skeletal muscle mitochondrial function and oxygen uptake in humans have been mainly negative(195). This may be due to multiple integrated or redundant mechanisms employed in intact model physiology(226) or potentially multiple nitration and nitrosylation signalling pathways initiated by exogenous administration of NO species (as described above). It may even be a function of the technology used to take measurements. Recently Heinonen et al.(84), using positron emission tomography and radiolabelled water, showed that NO blockade enhanced resting oxygen uptake and when combined with cyclooxygenase (COX) inhibition muscle oxygen uptake also increased during exercise.

249

250 b) Changes in Skeletal muscle contractile efficiency

251 A second major area in which inorganic nitrate supplementation may increase
252 exercise performance is via changes in neuromuscular contractile efficiency. In
253 2010, Bailey et al. demonstrated a reduced oxygen cost of exercise following dietary
254 nitrate, which they attributed to a reduced ATP turnover in the contracting myocytes
255 which can influence the stimulus for oxidative metabolism. Similarly, the sparing of
256 PCr was associated with improved exercise tolerance in high intensity exercise(18).
257 Others have shown increased maximal knee extensor speed and power in voluntary
258 (48, 49, 187, 236) and stimulated muscle contractions(81). These benefits have
259 been attributed to increases in NO led activation of sGC, cGMP and subsequent
260 phosphorylation of myosin(139), although others showed no changes in redox status
261 and calcium handling proteins(236).

262

263 c) Changes in Skeletal muscle tissue perfusion/oxygen delivery

264 A third major mechanism of action of inorganic nitrate supplementation is
265 improving skeletal muscle tissue perfusion. Oxygen supply to myocytes is a balance
266 between blood flow delivery and oxygen extraction. It is essential that perfusion is
267 optimised to the muscle fibers that are actively contracting. Microvascular PO_2
268 represents the dynamic balance between oxygen supply and myocyte consumption.
269 An increase in PO_2 suggests enhanced blood flow (supply) and potentially increased
270 mitochondrial and contractile efficiency during exercise.

271 Infusion of the vasodilator ATP into the leg at near-maximal intensities of
272 exercise has been shown to increase vascular conductance but not limb VO_2 (37).

273 This suggests a concomitant decrease in arterial-venous oxygen extraction which

may be caused by some of the increased blood flow directed to less-active fibers (that may normally be under a vasoconstrictive influence)(85). Given that nitrite is reduced to liberate NO in low oxygen and acidic conditions, this system may contribute to optimal matching of perfusion to metabolic demands and allow for greater oxygen extraction.

Neuronal-NOS (nNOS) is located beneath the sarcolemma of skeletal muscle fibers and is associated with the dystrophin-glycoprotein complex. It has been suggested that the greater distribution of nNOS to type II fibers(177) may play a role in the differential fiber type responses. When healthy skeletal muscle is exercised nNOS-derived NO attenuates α -adrenergic vasoconstriction, thus optimizing perfusion(220). During high intensity exercise in rats, there are reductions in blood flow and vascular conductance and the greatest occur in type II fibers. However, no changes were observed during low-intensity running(52). Humans with Becker muscular dystrophy lack sarcolemma nNOS, and have been shown to have functional muscle ischemia which was relieved by a single dose of oral sodium nitrate. There was no effect on healthy controls(156). In addition, the lower levels of antioxidant enzymes in type II muscle fibers in comparison to type I fibers(102) suggest that during high intensity activity, exogenous NO bioavailability within the muscle may also benefit NO-mediated calcium signalling and mitochondrial function as outlined above.

In support of these ideas, in animal models, dietary inorganic nitrite supplementation (via beetroot juice) increased exercise skeletal muscle blood flow predominantly to type II fibers(65). Subsequent studies by the same group showed nitrate supplementation increased the microvascular and myocyte PO_2 only in type II/d fibers compared to control(67). In humans, the data is less clear. A recent

study employing NOS-inhibition and PET scanning, failed to show differences in blood flow between the different muscles that make up the quadriceps femoris; vastus intermedius (VI), rectus femoris (RF), vastus medialis (VM), and vastus lateralis (VL)(83). Similarly, Breese et al., using near infra-red spectroscopy saw no differences in the spatial variance of absolute deoxyhemoglobin+myoglobin kinetics across the RF, VL and VM muscles following the onset of heavy step cycling(32).

Differences between these human results and those of rat studies are likely attributable to the fact that only one exercise intensity was used and that human muscles have less spatial stratification of muscle fibre types than rodents. Future human studies may be best served by utilizing several different intensities of workload and investigating the musculature of the calf, which has more distinct fibre types in its muscle parts.

A further physiological mechanism to suggest benefits from dietary inorganic nitrate on fast twitch skeletal muscle fibers is increases in contractile force. While the process is not currently fully elucidated, it is clear NO plays a role in skeletal muscle calcium flux via S-nitrosylation of ryanodine receptor Ca_2^+ release channels in the sarcoplasmic reticulum membrane and that this occurs only at low physiological PO_2 levels. Following 7 days of inorganic nitrate supplementation in rats, Hernandez et al.(89), showed an increased rate of muscle force development in the predominantly fast twitch extensor digitorum longus muscle (but not the predominantly slow twitch soleus). This was accompanied by changes in protein concentrations of the voltage-sensing dihydropyridine receptor (voltage sensor for excitation coupling located in the transverse tubular membrane) and the calcium handling protein calsequestrin 1, found in sarcoplasmic reticulum of fast-twitch fibers. In humans, however, despite improvements in skeletal muscle contractile

function, there were no changes in calcium handling proteins(236). The muscle samples taken in this study were from the vastus lateralis, which is estimated to be composed of ~50% type I and ~50% type II fibres and may have contributed to a dilution of potential differences.

In terms of human exercise performance, the preferential effects of dietary inorganic nitrate on fast twitch muscle fibers suggests ergogenic effects may be most evident in activities of high intensity and short duration, such as sprint or interval training. During these short, high-intensity efforts (at greater than 75% $\text{VO}_{2\text{Max}}$) there is an increased activation of type II muscle fibers(231). Bailey et al., showed that short-term beetroot juice supplementation can increase muscle oxygenation, expedite the adjustment of oxidative metabolism, and enhance exercise tolerance in healthy recreationally active subjects when cycling at high-intensities(19, 20). There are also several examples that support the fiber-type specific responses in relation to better tissue muscular power/force generation in repeated sprint activities and team sports(15, 48, 81, 175, 187, 242, 243). Following an acute dose of inorganic nitrate supplementation (~11.1mmol) collegiate athletes were able to increase their maximum power output (pre-nitrate: $1160 \pm 301\text{W}$ post-nitrate: $1229 \pm 317\text{W}$)(187). In 2016, Porcelli et al.(175), also showed that following 6 days of a high nitrate diet (~8.2mmol/day) in healthy males ($\text{VO}_{2\text{max}}$ $41.2 \pm 4.7\text{ ml/kg}^{-1}/\text{min}^{-1}$) there was a significant improvement in peak power during repeated sprint ability test in the final 3 of 5 bouts when compared to a control diet. Improvements in mean power during repeated sprints have also been demonstrated in team sport athletes ($\text{VO}_{2\text{max}}$ $58 \pm 8\text{ ml/kg}^{-1}/\text{min}^{-1}$) in short duration intervals 24 x 6s with short recovery, but not long 7 x 30s and 6 x 60s with an extended recovery(242).

Recently, Thompson et al.(222), sought to exploit the enhanced conversion of nitrite to NO in low oxygen conditions by combining sprint interval training with nitrate supplementation. They reported an increase in proportion of type I and type IIa muscle fibers (Pre:93 ± 8%, Post: 96 ± 6%), highlighting the potential of nitrate to influence training adaptations in a positive oxidative fiber-type switching manner. Roberts et al.(189), generated similar findings using an in vitro model, whereby nitrate increased the proportion of type I and IIa oxidative fibers. They also found in animals and humans that both nitrate and exercise training can stimulate PGC1 α -mediated, γ -aminobutyric acid secretion from the muscle.

Administration and Variability of Inorganic Nitrate Supplementation

The use of inorganic nitrate supplementation to increase the bioavailability of NO in exercise studies has been achieved mainly through the use of concentrated beetroot juice (approximately 3/4 of studies)(144) . This supplementation allows for easy oral administration and a controlled dosage. To date the results of these studies have been mixed. While some studies focused on submaximal exercise variables as the primary outcome, including both acute and chronic supplementation regimens, have shown positive effects (20, 43, 125, 130, 152, 176, 223, 228, 245) many have also shown no significant benefit (25, 31, 115, 193). Similarly, in studies employing incremental exercise tests or time trial approaches (which require maximal efforts) the results are similarly mixed between positive effects (20, 43, 124, 125, 129, 168), and no significant benefit (24, 25, 45, 152, 167, 193, 238). Excellent reviews detailing the specifics of individual studies in detail have been published previously (17, 104, 105).

The reasons for divergent findings are not entirely clear, but it is evident that numerous factors may influence and regulate physiological responses to inorganic dietary nitrate. For example, several studies have shown that the extent of the increase in plasma nitrite correlates with improvements in parameters of exercise tolerance and performance(221, 238, 244). This suggests that factors which optimise conversion of an oral inorganic nitrate dose may be important.

As outlined earlier in this text, the function of oral commensal bacteria has been shown to be essential for conversion of nitrate to nitrite. This process occurs through the utilization of nitrate as a terminal respiratory electron acceptor by bacteria under anaerobic conditions. Oral nitrate reduction appears to occur mainly on the dorsal surface of the tongue and is predominantly mediated via two broad categories of bacteria; the strict anaerobes *Veillonella spp*, and the facultative anaerobes *Actinomyces spp*(58). In a subsequent study, which combined metagenomics and biochemical techniques, *Veillonella* was again the most abundant nitrate-reducing genus detected though *Prevotella*, *Neisseria*, and *Haemophilus* were found at a higher abundance than *Actinomyces*(97) Other bacteria have also been identified which may play supporting or inhibiting roles in these processes. The current literature limits our ability to draw far-reaching conclusions about the importance of the specific species and abundance of nitrate-reducing bacteria in the oral cavity on the conversion of inorganic nitrate to plasma nitrite. However, studies which have eradicated or inhibited these bacteria via the use of anti-septic and anti-bacterial mouthwash treatments have been shown to reduce salivary and plasma nitrite increases and lead to increases systemic blood pressure(77, 111, 240).

A second contributing factor in the variability of the plasma nitrite concentration responses following oral inorganic nitrate supplementation involves

differences in the vehicle of administration, nitrate dosage and the number of days of supplementation. A recent crossover study in 10 healthy males, showed that an acute dosage of 4.2, 8.4 and 16.8mmol inorganic nitrate (via beetroot juice) increased plasma nitrite in a dose-dependent manner with peak concentrations occurring at approximately 2-3 hours post consumption(244). Interestingly, the oxygen cost of moderate-intensity cycling was increased relative to dosage but there was no additional benefit to severe-intensity cycle exercise above 8mmol. Peak reductions in blood pressure also occurred at 8.4mmol dosage. This suggests a threshold of at least ~8.4mmol may be required to realise exercise benefits.

Comparisons between acute versus chronic dosing of inorganic nitrate suggest that chronic dosing (15 days) may help maintain exercise economy benefits(228) but can potentially have a greater effect on peak power output and time trial performance benefits(25, 228). A recent systematic review and meta-analysis on endurance exercise performance showed a positive trend toward improvements in time to exhaustion (TTE) when utilising chronic nitrate supplementation(144). It has also been reported that longer-term nitrate supplementation (5-7 days) can result in changes in mitochondrial(127) and contractile(89) proteins that would be expected to enhance skeletal muscle metabolic and mechanical efficiency. It would seem unlikely that these changes could be fully effected within a few hours of nitrate ingestion and therefore the duration of nitrate supplementation is likely to introduce variability into the potential efficacy of nitrate on the physiological responses to exercise. Overall, these findings suggest at least 5 days of supplementation may be optimal to realise exercise benefits.

A third contributor to outcome variability is the training status or fitness level of an individual (40, 106, 176). Among well trained subjects, there appears to be a lack of effect of nitrate supplementation (acute or chronic) on exercise performance and efficiency(25, 45, 123, 167, 238). Porcelli et al.,(176), found that 6 days sodium nitrate supplementation (~5.5mmol) resulted in a reduction in oxygen cost during sub-maximal exercise and improved 3km running time trial in individuals with low fitness level (VO_{2max} : ~38 mL/min/kg) but not a high fitness level (VO_{2max} : ~72 mL/min/kg). There was a strong correlation between changes in plasma nitrite and changes in exercise performance. Carriker et al.(40), found similar results when they compared the effects of 4 days of nitrate supplementation (~6.2mmol/day) on treadmill running at intensities of 45, 60, 70, 80, and 85% VO_{2max} . Low fitness individuals (VO_{2max} : 42.4 ± 3.2 mL/min/kg) showed a reduction in oxygen cost at intensities of 45 and 60% of maximal, but there was no difference for the high fitness subjects (VO_{2max} : 60.1 ± 4.6 mL/min/kg). The reasons for the potential ineffectiveness of inorganic nitrate supplementation in athletes could be several-fold. Perhaps they have specialized diets that already contain high levels of nitrate(123) . There may also be a high inter-subject variability in the conversion of nitrate to nitrite, or nitrite to various NO-signalling species. Another possibility is that eNOS activity is already maximized in athletes and endothelial NO production is strongly associated with exercise performance(180, 224).

In summary, the response to dietary nitrate supplementation on exercise parameters appears to be highly variable both between studies and between individual participants. The majority of the studies undertaken have small sample sizes ($n < 15$), which may be a contributing factor to the sometimes-conflicting results.

Further studies are required with a focus on the sources and mechanisms by which this variability occurs and how it can be minimized.

Currently, it appears that nitrate supplementation in individuals of a high training status results in minimal positive benefits. Additionally, nitrate supplementation appears to have the greatest chance of benefit when given for a prolonged period of time (>5 days) at a dosage above 8mmol per day and the exercise is of a high intensity (relative to the individual), that relies predominantly on type II muscle fiber activation. These conditions may best lead to adequate plasma (and potentially tissue) nitrite concentrations coupled with low PO₂ and high H⁺ concentrations in the skeletal muscle, creating an ideal environment for the reduction of nitrite to NO. The effects of inorganic nitrate supplementation on long term training adaptations as part of a chronic exercise regimen is currently not known.

Inorganic Nitrate Supplementation and Exercise in Hypoxia

Given the reduction of nitrite to NO in hypoxic and acidic conditions, an innovative way to test the ergogenic effects of inorganic nitrate supplementation is by a reduction in the pulmonary oxygen supply. Interest in this area was stimulated by studies of humans indigenous to high-altitude environments. In 2007, Erzurum et al. (63), showed that native Tibetans who reside at 4,200m, offset physiological hypoxia and achieve normal tissue oxygen delivery by means of higher blood flow, enabled by higher levels of bioactive forms of NO. The authors suggested this was due to increased eNOS production, which has been shown to be impaired with increasing altitude in native lowlanders (59). Interestingly, circulating nitrogen species, including nitrate and nitrite, seem to increase as part of the altitude acclimatization process and those individuals with the highest levels of S-nitrosohemoglobin were

able to walk the furthest in a six-minute walk test(101). Subsequent studies then confirmed that dietary nitrate supplementation may hold promise as a prophylactic for acute altitude sickness(88).

In a laboratory setting, several studies have shown that dietary nitrate has the potential to minimize the ergolytic effect of hypoxia on exercise capacity(115, 141, 151, 229). In 2011, Vanhatalo et al.(229), demonstrated that an acute dose of dietary nitrate via beetroot juice (~9.3mmol) during the 24hour run up to testing improved time to exhaustion during maximal knee-extension exercise by ~21% while breathing reduced oxygen air (FiO₂ 14.5%). These improvements were attributed to reduced muscle perturbations related to fatigue. At lower oxygen conditions (FiO₂ 11%), Masschelein et al. showed that a chronic dose of beetroot juice (6 days ~5 mmol/day nitrate) improved exercise efficiency via lower VO₂ uptake during submaximal exercise (~45% VO_{2peak}) and increased overall exercise tolerance(141). This and a second recent study suggest improvements in skeletal muscle tissue oxygenation, measured via near-infrared spectroscopy, may be mediators of this benefit(141, 198). In more applied conditions, acute beetroot juice supplementation (~5mmol nitrate) reduced submaximal VO₂ and improved 16km cycle race time when performed breathing FiO₂ of 15%(151).

Interestingly, similar to the data in normoxia, nitrate supplementation appears to be less effective for increasing exercise efficiency or performance in hypoxic conditions when ingested by well-trained athletes(13, 28, 136). For example, in well-trained individuals (VO_{2max}>65ml/kg/min) there were no changes in exercise economy or endurance in a simulated 10km cycling time trial following a single ~6.5mmol dose (beetroot juice) 2 hours before testing at FiO₂~15%(136). Similarly, despite having a longer supplementation period (3 days ~7mmol/day oral sodium

nitrate) there were no improvements in time to completion of a 15km cycle time trial at $\text{FiO}_2 \sim 11\%$ of the inspired air(28).

Overall, in low oxygen conditions, such as at altitude, inorganic nitrite supplementation appears to hold promise as prophylactic. In fact, it has even been suggested that hypoxic conditions may be optimal to reveal ergogenic benefits of dietary nitrate supplementation(115). However, nitrate's role in short term hypoxic exposures in highly trained athletes appears limited. This suggests nitrate supplementation is most effective in conditions of low tissue oxygenation when coupled with dysfunctional cellular metabolism, such as what is seen in patients with chronic cardiovascular disease.

Cardiovascular Disease and Exercise

Patients with CVD usually experience significant levels of disability due to a reduction in exercise capacity and a loss of physical function. This results in a lower quality of life and increased morbidity and mortality. In many populations with CVD, despite differences in disease aetiologies, exercise capacity, in the form $\text{VO}_{2\text{peak}}$, is a strong independent predictor of survival(158). For example, patients with PAD are primarily limited by leg claudication pain whereas those with chronic heart failure (CHF) suffer from dyspnoea and fatigue. In both cases, the end result is 30-55% lower $\text{VO}_{2\text{peak}}$ than their healthy counterparts(14, 82).

Conversely, even modest improvements in exercise tolerance have been shown to lower all cause-mortality and morbidity in these individuals. For example, a ~6% improvement in $\text{VO}_{2\text{peak}}$ reduced all-cause morbidity and mortality in CHF by 5%(53, 217). Additionally, data from a widely used six-minute walk test, which may

better represent a measure daily function(142), shows that an improvement of just 45 meters is deemed to be a clinically meaningful change in patients with CHF(207).

The relationship between exercise capacity and physical function and health outcomes has led to a plethora of exercise based studies in clinical CVD populations. However, the burden of exercise participation for individuals with CVD may be increased due to numerous peripheral tissue maladaptations borne of chronic under-perfusion and underuse. Peripheral tissue abnormalities common to multiple chronic CVD disease states are shown in figure 2 and include endothelial dysfunction/reduced NO bioavailability(199, 201), capillary density rarefaction(14, 119, 188), and skeletal muscle hypo-perfusion(78, 216), increased reactive oxygen species(1, 191, 237) and inflammation(109), increased insulin resistance, mitochondrial dysfunction(190), reduced aerobic enzyme activity(215), and a preferential loss of type I oxidative fibers(119). Overall this results in patients exhibiting a glycolytic phenotype which, in addition to any central cardiovascular limitations, promotes the early onset of fatigue and exercise intolerance. In turn, this may contribute to an increased burden of exercise participation for these individuals, ultimately leading to higher recidivism rates in training regimens.

Inorganic nitrate supplementation has been shown to play a key role in exercise capacity in numerous studies in healthy subjects (as previously illustrated). The intent in this cohort is to use nitrate supplementation as an “ergogenic” to augment “normal” levels of bioavailable NO in exercising tissues in order to enhance physical performance, stamina or recovery. Supplementation within the clinical cohort, however, takes a “therapeutic” approach with the aim of restoring deficient NO bioavailability, correcting physiological dysfunctions, and recovering exercise capacity/performance and health.

In this section, we will build on the data presented in healthy supplementation studies and focus on known physiological maladaptations that reduce exercise tolerance in individuals with PAD, CHF, and Type II Diabetes Mellitus (T2DM). We will highlight the potential mechanisms by which inorganic nitrate consumption, and the associated increase in circulating nitrite and NO bioavailability, may act as a therapeutic to attenuate these dysfunctions and increase exercise tolerance.

Inorganic Nitrate Supplementation and Exercise Performance in Peripheral Arterial Disease

Peripheral artery disease is caused by atherosclerotic plaque formation in the large arteries of the legs, resulting in reduced blood flow to the lower extremities(9). It is estimated that the worldwide prevalence of PAD has increased by 23.5% in the last decade and now affects 202 million people(68). Intermittent claudication (IC) is the major clinical manifestation of PAD and occurs when arterial occlusive disease reduces blood flow to the peripheral vasculature during exercise. Among subjects with intermittent claudication from PAD, 1/3rd have pain during light activity at home and an additional 1/3rd have pain walking a short distance (one block)(91). These patients suffer from a markedly impaired quality of life and a high perception of disability(161). Increased pain free walking capacity is a primary goal of therapy for patients with PAD.

Although measures of conduit vessel and gross limb blood flow, such as ankle brachial systolic blood pressure index (ABI), are used to diagnose PAD, they show a poor relationship with functional capacity(29, 92, 93, 138, 171, 248). Additionally, surgical revascularization, which improves blood flow, does not normalize exercise

performance(183) and conversely exercise performance can be increased without changes in conduit vessel hemodynamics(153, 154, 210).

It appears that the key to increasing functionality in patients with IC may lie at the resistance arteries, arterioles and capillaries that serve the skeletal muscle tissue distal to the site of stenosis. These are the vessels which are responsible for much of the oxygen delivery(225) and become hypoxic during the increased demands for perfusion accompanying physical exertion. Therefore, inorganic nitrate supplementation may be a novel intervention to improve oxygenation to these areas of skeletal muscle ischemia and increase physical function. This would be a significant step forward in the treatment of PAD.

In 2010, our group(7) demonstrated increases in time to claudication onset pain (66%) and peak walking time (52%) in subjects with PAD following three months of supervised exercise training. The strongest independent predictor of these changes was the ability to increase plasma nitrite concentrations during maximal exercise, which was most likely as a result of an increase in endothelial NO production. In a follow-up repeated measures crossover study, we orally administered 500ml of beetroot juice containing 9mmol nitrate (compared to an orange juice placebo) in 8 subjects (4 male, 4 female) age 67+13years with IC (ABI in the incident leg of 0.64+0.2). The results of a maximal graded treadmill test (Gardner protocol) showed an increase in average exercise time before the subject reported the onset of claudication pain (COT) of 18% (32sec), and an increase in maximal walking time of 17% (65sec) respectively(116). This is a clinically meaningful and statistically significant increase for a disease state characterized by reduced physical function and quality of life(170, 207). Additionally, there were no changes in ABI or endothelial function, suggesting no increase in endogenous

vascular NO production. The increases in performance were accompanied by a reduction in fractional oxygen extraction at the working tissues, measured by near infra-red spectroscopy (NIRS) suggesting increased perfusion to working tissues.

Currently, there are two clinical trials listed as in progress on clinical trials.gov investigating the effects supplementation of either beetroot juice (NCT02553733) or Neo 40 (a tablet containing beetroot powder, L-citrulline and sodium nitrite) (NCT02934438) on walking performance in PAD, but there are no other results that we are aware of at the time of submission.

Studies in animal models of PAD are also promising with a dose dependent relationship between nitrite dose (via intraperitoneal injection twice daily for 7 days) and improved tissue perfusion via angiogenesis in a murine model with permanent femoral artery ligation of the hind limb(121). Co-administration of the NO scavenger carboxy-PTIO with the nitrite completely abrogated the increase in perfusion suggesting the mechanism of effect is NO mediated.

While it is premature to speculate on overall clinical utility of a nitrate based therapy for peripheral artery disease, the early data appears encouraging. Additional large clinical trials and basic science studies are required to determine important molecular mediators conveying beneficial effects of nitrite therapy during specific disease states.

Inorganic Nitrate Supplementation and Exercise Performance in Chronic Heart Failure

Chronic heart failure is characterised by the inability of the heart to pump sufficient blood to meet the body's metabolic needs. It affects approximately 23 million people worldwide with a direct cost of \$36 billion per year in the U.S.

alone(131). While there are unique aetiologies associated with the development of CHF, the hallmark symptom experienced by patients is exercise intolerance. In comparison to healthy controls, patients with CHF have significantly lower VO_{2peak} (~50% reduction) with accompanying reductions in cardiac output by 52-53% during maximal exercise(57, 82, 214). As exercise capacity (and in particular VO_{2peak}) is a strong independent predictor of mortality and morbidity in patients with CHF, targeting this deficit is of clinical importance(12, 137). Endothelial dysfunction and reduced NO bioavailability have been linked to both the initiation and progression of CHF(140). More specifically, imbalances in the production and utilization of NO contribute to the elevated cardiac filling pressures, symptoms of dyspnoea, the severity of the disease, and the functional capacity of the patient(145, 200)

It was historically assumed that this inability to augment cardiac output during exercise (central dysfunction) was the main contributor to the exercise intolerance experienced by patients with CHF(173). However, more recently, maladaptation's within the peripheral tissues (secondary to the initial central dysfunction) have been highlighted as crucial limiters in exercise capacity. Chronic peripheral tissue under perfusion (due to reduced cardiac output) results in capillary density rarefaction, decreased mitochondrial function and a preferential loss of type I oxidative fibres, which cumulatively shift individuals with CHF to a more glycolytic phenotype(47, 61, 172, 215, 216, 239). These conditions are ideal for inorganic nitrate targeted therapeutics.

CHF is not a single uniform state, but rather a multifarious syndrome that presents generally as one of two classifications depending on whether the patient has a preserved ejection fraction (HFpEF) or a reduced ejection fraction

(HFrEF)(36). There are key etiological characteristics that differentiate the two classes. HFrEF often has a sudden onset following a myocardial infarction whereas patients with HFpEF are typically older, more commonly female, and usually have multiple comorbidities associated with a slower onset(122). Patients with HFrEF characteristically present with reduced cardiac output (Q) at rest and during exercise. Patients with HFpEF usually have a normal resting Q but exhibit increased left ventricular (LV) filling pressures which become pronounced under stress(182), and are associated with exertional dyspnoea and reduced exercise cardiac output (16, 57). Despite the heterogeneity of the two classes of CHF, the growing body of literature suggests that nitrate supplementation remains potentially efficacious in both syndromes.

a) HFpEF studies

Interestingly studies of inorganic nitrate supplementation in patients with HFpEF have shown more positive outcomes than those in HFrEF(62, 246, 247). There are two potential explanations for these findings. First, peripheral under-perfusion and an inability to extract oxygen at the tissue level has been found to be more significant in patients with HFpEF, as evidenced by significantly lower a- $\dot{V}O_{2\text{diff}}$ during exercise than both HFrEF and controls(57). Second, a recent study by Borlaug et al.(27) has demonstrated that a sodium nitrite infusion in patients with HFpEF significantly reduced LV filling pressures during exercise. While the focus of this review is on natural product supplementation, these mechanistic benefits from nitrate/nitrite products lend promise to the use of similar more natural options.

In 2015, Zamani et al.(246), used a single dose of beetroot juice (12.9mmol nitrate), in 17 patients with HFpEF. They showed significant improvements in VO_{2peak} and time to exhaustion (TTE) during a maximal exercise test. The authors postulated that the beneficial changes in exercise capacity were due to an accompanying decrease in systemic vascular resistance, thus reducing afterload and increasing Q. Surprisingly, they showed no improvements to exercise efficiency, suggesting nitrate may have differential effects on the mitochondrial function in aging/diseased populations when compared to healthy individuals (as described previously).

Similarly, in 2016, Eggebeen et al.(62), used beetroot juice to examine the effects of both a single dose (6.1mmol) and 1 week dosing (6.1mmol/day) to determine the effects of nitrate supplementation in HFpEF during a submaximal cycling endurance exercise bout (at 75% of measure maximal power). They found no significant benefits in exercise performance with acute supplementation, but the chronic dosing elicited a 24% increase in TTE. Their data also suggested that the improvements were likely due to decreases in systemic vascular resistance (SVR) (62). To complement these findings, other mechanistic studies utilizing infusions or nebulized inorganic sodium nitrite have demonstrated improvements in SVR (26, 27). Significantly, Borlaug et al.(27), noted that the improvements in cardiac function following nitrite ingestion were actually more pronounced during exercise, again supporting nitrite's preferential effects in low oxygen environments and its potential utility as a targeted approach to treating HFpEF.

A second, more recent study by Zamani et al.(247), utilizing a high chronic dose of potassium nitrate (6mmol/day for 1 week, increasing to 18mmol per day for the second week) also found significant improvements in TTE as well as decreases

in CHF symptoms (via the Kansas City Cardiomyopathy Questionnaire). While they did not assess muscle fibre composition or recruitment, the authors suggested that the maximal exercise approach employed during testing may provide preferential conditions to optimise the benefits of inorganic nitrate supplementation (hypoxia and greater type II fibre recruitment).

In an effort to discover if nitrate supplementation may have an additive beneficial effect on physical function when consumed in conjunction with exercise training, Shaltout et al.(197), recently gave beetroot juice (6.1mmol nitrate) plus exercise training for 3 days per week for 4 weeks versus exercise alone. While, as expected, they saw significant improvements in aerobic capacity in both groups, the nitrate did not have a significant additive benefit. However, given the sample size was small for a study using an exercise comparison group (exercise alone elicits relative large benefit), a short treatment period, and a low dosage regimen, this additive approach may be worth of greater exploration.

b) HFrEF studies

Patients with HFrEF usually demonstrate reductions in Q at both rest and during exercise(57, 64) and chronotropic incompetence (the inability to sufficiently augment HR during exercise) substantially contributes to the reductions in VO_{2peak} . Interestingly (and in contrast to HFpEF) peripheral oxygen extraction during exercise ($a-VO_{2diff}$) appears to remain similar to that of healthy cohorts(35, 57). However, they still demonstrate skeletal muscle abnormalities that contribute to exercise intolerance(46, 118, 230). The potential therapeutic benefits of nitrate/nitrite interventions were highlighted by a recent study in HFrEF rats. Glean et al.(76), demonstrated that a single dose of sodium nitrate lead to significant

elevation (10%) in vascular conductance within the hind limb skeletal muscles. Moreover, the hind limb skeletal muscles that showed increases in vascular conductance and blood flow following dosing were primarily comprised of (63%) type IIb + IIc/x fast twitch fibers. This further supports nitrate/nitrite's potential as particularly effective intervention for those individuals known to be more type II fiber dominant, as is the case for patients with CHF.

Unfortunately, to date there is only one study of exercise capacity in individuals with HFrEF, following nitrate supplementation. In an elegantly designed cross-over study, Hirai et al., found that 9 days of beetroot juice supplementation (12.1mmol/day) did not result in any improvements in exercise tolerance (TTE or VO_{2peak}). They also saw no significant changes in central hemodynamics, skeletal muscle oxygenation, or the oxygen cost of exercise(94). The authors suggest the negative findings could be due to the aforementioned relatively normal peripheral oxygen extraction in comparison to HFpEF. However, future studies in this cohort are warranted and should aim to optimize both the dosing amount and duration. There has been a second study in patients with HFrEF but this examined isokinetic knee extensor power in isolation(49). They showed that a single dose of inorganic nitrate (11.2mmol) via beetroot juice, improved maximal power output by 13%, which is much larger than the 6% increase observed in healthy controls following nitrate supplementation. They proposed the response was mediated by NO's known stimulation of guanyl cyclase which increases c-GMP levels. As activation of c-GMP increases max power, especially in type II fibers, this type of intervention could be particularly efficacious in CHF where the fast-twitch fibres are more readily recruited (234).

It is clear that inorganic nitrate supplementation holds a good deal of promise in patients with CHF. To date, results are predominantly in support of an exercise benefit in patients with HFpEF, which is logical given our understanding of nitrates mechanism of action in the peripheral tissues and the greater deficits in a-vO₂diff in HFpEF. However, patients with HFrEF are currently understudied and as of yet there is no direct comparison of HFpEF and HFrEF in the same study design to provide an accurate assessment of any differential benefits of inorganic nitrate supplementation between the two classifications.

Inorganic Nitrate Supplementation and Exercise Performance in Diabetes Mellitus

The incidence of diabetes mellitus has quadrupled since 1980, from 108 to 422 million people(241). Despite medical treatment diabetics die approximately 5-10 years earlier than non-diabetics, with approximately 50% of deaths being attributed to cardiovascular disease(69, 150). Regular participation in physical activity (along with diet and pharmacotherapy) is a cornerstone of the treatment forT2DM(51, 98). Exercise has been shown to increase insulin sensitivity, glucose uptake, and reduce cardiovascular morbidity. However, the burden of exercise participation for individuals with T2DM appears to be increased due to several skeletal muscle tissue maladaptations(78, 114, 159, 163, 164). The function of skeletal muscle is of particular importance for individuals with T2DM given that it is responsible for approximately 80% of whole body glucose uptake following hyperinsulinemia and exercise(55). The increase in glucose uptake is correlated closely with increase in blood flow (approx. nine-fold) in the exercising muscle(55).

Individuals with T2DM appear to have several defects in NO production and transport that could contribute to exercise intolerance and to a decline in cardiovascular health. One study showed that impaired endothelial production of NO

during acute exercise stress in subjects with T2DM was the strongest predictor of exercise intolerance, in a multivariate regression model(3). The ability to conserve and transport NO via the plasma and red blood cells (RBC) (as described in an earlier section) may be dysfunctional in individuals with diabetes(99, 147, 212). One mechanism outlined for this deficiency is the preferential binding of NO to glycosylated RBC's and decrease in disassociation with changes in PO₂. Ultimately this results in decreased NO bioavailability in the microvasculature as well as reductions in NO and O₂ delivery to peripheral tissues. Furthermore, individuals with T2DM have a number of other pathologies that may cause inactivation of NO, for instance, an increase in superoxide production which interacts with NO to produce peroxynitrite(80, 149).

Compared to patients with PAD, those with concomitant T2DM failed to increase endogenous vascular NO production and exercise capacity following 3 months of supervised exercise training(8). This suggests the possibility that they are less able to increase endogenous endothelial NO production which may be reflected in reduced plasma nitrite concentration following exercise and reduced hyperaemic response following ischemic stimuli(5, 120).

Patients with T2DM present several potential therapeutic opportunities for dietary nitrate supplementation to improve their metabolic and cardiovascular health. In animal models, it has been demonstrated that NO bioavailability influences several aspects of glucose-insulin homeostasis including regulation of mitochondrial function, insulin secretion, glucose uptake and blood flow(39, 90, 103, 160, 169). The seminal work by Carlstrom and colleagues(39), demonstrated that eNOS deficient mice with several of key features of diabetes, benefitted from chronic nitrate supplementation. Restoring NO bioavailability resulted in improvements in glucose

tolerance, glycosylated haemoglobin, fasting glucose, and circulating triglycerides. These findings have subsequently been reproduced and further investigated by several others(103, 160, 169, 208). From a mechanistic perspective, nitrate or nitrite supplementation results in an increase in glucose uptake by increased GLUT4 translocation via AMPK pathway(56, 103), similar to the pathways activated by exercise(186). Collectively, these animal models provide an in-depth investigation into the promising metabolic benefits of nitrate or nitrite supplementation for metabolic conditions, in particular T2DM. However, to date, no studies in animal models have assessed the effects of nitrate supplementation on exercise in T2DM.

Unfortunately, positive metabolic findings from animal models have failed to translate into humans with T2DM. This is despite acute and chronic nitrate supplementation studies producing significant increases in plasma nitrite(44, 74, 202). Cermak et al(44). showed no differences in an oral glucose tolerance test, following single dose sodium nitrate (~10.5mmol) and Shepherd et al.(202), failed to observe changes in the oxygen cost of exercise or exercise tolerance following 4 days of beetroot juice (6.43mmol/day). In a longer period of supplementation, two weeks of nitrate (7.5mmol/day) where the median plasma nitrite reached 390 nM, Gilchrist and colleagues(74), found no effects on endothelial function or insulin sensitivity.

Possible explanations for the lack of physiological changes following nitrate supplementation in humans include the aforementioned defects in NO production and transport. Additionally, the duration of diabetes may be much longer in human patients compared to in animal studies and possibly most significantly, there could be interference effects from diabetic medications. For instance, metformin, the most prescribed first-line medication for diabetics (used to lower blood glucose), may

interfere with beneficial effects of dietary nitrate on aspects of exercise related parameters. A mechanism of action for increased glucose uptake via metformin involves the non-competitive inhibition of the skeletal muscle mitochondrial electron transport chain at complex 1. This causes a decrease in mitochondrial respiration, mitochondrial dysfunction and a decreased ATP production(33, 235), which although beneficial for glucose uptake, produces a negative effect on muscle function and a reduction in exercise capacity(30, 166). This is in contrast to the role that nitrite alone may play on the efficiency of mitochondrial respiration in both human whole body and isolated muscle fiber experiments (as described earlier). Additionally, nitrite exhibits beneficial effects in normoxia for glucose uptake via mitochondrial fusion activation of protein kinase A(110, 117). For further information on this area see: (79, 203). This mechanism may be especially pertinent in T2DM where tissue perfusion is reduced during exercise and a glycolytic phenotype dominates in the skeletal muscle.

Given that only one study has assessed this (and only at a relatively low exercise intensity using the 6-minute walk), future studies may wish to further examine the effects of longer term supplementation on exercise. These studies should also aim to target individuals who are newly diagnosed or who have prediabetes.

Conclusion

In summary, over the last 10 years there has been tremendous growth of interest in the role of inorganic nitrate supplementation, especially in the form of beetroot juice, on exercise performance. The majority of the studies have been

841 focused on healthy populations with mixed results. Much of the variation may be
842 attributed to small sample sizes and differences in dosing regimens.

843 It appears that a chronic dosing strategy, consisting of ~8mmol per day, for at
844 least 5 days provides the greatest likelihood of achieving plasma nitrite
845 concentrations greater than 400nM and a subsequent ergogenic benefit. However,
846 at this time there is demonstrated within and between subject variability in the
847 conversion of nitrate to nitrite, as well as in the physical function benefits following
848 treatment. This has led to the potential of individuals being classed as “responders”
849 or “non-responders” within an otherwise homogeneous sample. This is a current
850 area of intense research, with investigations into the role of the oral and gut
851 microbiome of particular interest.

852 It appears that nitrate supplementation in individuals with a high training
853 status in lower intensity aerobic-type activities, has a low chance of positive results.
854 Elite athletes are well adapted to maintain adequate microvascular perfusion and
855 match oxygen delivery to the increased requirements of the working muscle during
856 the majority of exercise conditions. Thus, it is logical that there would be mixed
857 results following nitrate supplementation when we consider that nitrite is
858 preferentially reduced to NO in conditions of low PO₂ and low pH. It also provides a
859 potential explanation for why high-intensity activities that rely predominantly on fast –
860 twitch muscle fibers have shown the greatest potential for an ergogenic benefit in
861 healthy, trained individuals.

862 Along the same lines, patients with CVD develop multiple peripheral tissue
863 abnormalities, often as a maladaptation to chronic under perfusion, which result in an
864 overall glycolytic phenotype. This, coupled with endothelial dysfunction (an inability
865 to endogenously upregulate NO) and increased NO scavenging, make nitrate

866 supplementation a particularly promising intervention for patients with CVD. This
867 theory is supported by encouraging data showing restorative effects on time to
868 claudication pain onset and peak walk times in PAD as well as muscle contractile
869 function and exercise performance in patients with CHF. Interestingly, to date no
870 benefits in exercise performance following inorganic nitrate supplementation have
871 been shown in patients with T2DM, although the role of metformin in mitochondrial
872 function may be a mitigating factor to be further investigated.

873 In summary, inorganic nitrate supplementation within the CVD cohort shows
874 promise as a potential “therapeutic” with the aim of restoring deficient NO
875 bioavailability, correcting physiological dysfunctions and recovering exercise
876 capacity/performance and health. Given the well documented relationship between
877 reduced exercise capacity with morbidity and mortality it may be an intervention
878 which provides significant functional and clinical benefits to patients with CVD.

879

References

1. **Abdul-Ghani MA, Jani R, Chavez A, Molina-Carrion M, Tripathy D, and Defronzo RA.** Mitochondrial reactive oxygen species generation in obese non-diabetic and type 2 diabetic participants. *Diabetologia* 52: 574-582, 2009.
2. **Alderton WK, Cooper CE, and Knowles RG.** Nitric oxide synthases: structure, function and inhibition. *Biochem J* 357: 593-615, 2001.
3. **Allen J, Miller E, Schwark E, Robbins J, Duscha B, and Annex B.** Plasma Nitrite Response and Arterial Reactivity Differentiate Cardiovascular Health Status and Performance. *Nitric Oxide* 20: 231-237, 2009.
4. **Allen JD, Cobb FR, and Gow AJ.** Regional and whole-body markers of nitric oxide production following hyperemic stimuli. *Free Radical Biology and Medicine* 38: 1164-1169, 2005.
5. **Allen JD, Cobb FR, Kraus WE, and Gow AJ.** Total nitrogen oxide following exercise testing reflects endothelial function and discriminates health status. *Free Radical Biology and Medicine* 41: 740-747, 2006.
6. **Allen JD, Giordano T, and Kevil CG.** Nitrite and nitric oxide metabolism in peripheral artery disease. *Nitric Oxide* 26: 217-222, 2012.
7. **Allen JD, Stabler T, Kenjale A, Ham KL, Robbins JL, Duscha BD, Dobrosielski DA, and Annex BH.** Plasma nitrite flux predicts exercise performance in peripheral arterial disease following 3 months of exercise training. *Free Radical Biology and Medicine* 49: 1138-1144, 2010.
8. **Allen JD, Stabler T, Kenjale AA, Ham KL, Robbins JL, Duscha BD, Kraus WE, and Annex BH.** Diabetes status differentiates endothelial function and plasma nitrite response to exercise stress in peripheral arterial disease following supervised training. *Journal of diabetes and its complications* 28: 219-225, 2014.

- 905 9. **Annex B.** Therapeutic angiogenesis for critical limb ischaemia. *Nat Rev*
906 *Cardiol* 10, 2013.
- 907 10. **Appel L, Moore T, Obarzanek E, Vollmer W, Svetkey L, Sacks F, Bray G,**
908 **Vogt T, Cutler J, Windhauser M, Lin P, Karanja N, Simons-Morton D,**
909 **McCullough M, Swain J, Steele P, Evans M, Miller E, and Harsha D.** A clinical
910 trial of the effects of dietary patterns on blood pressure. *New England Journal of*
911 *Medicine* 336: 1117-1124, 1997.
- 912 11. **Appel LJ, Brands MW, Daniels SR, Karanja N, Elmer PJ, and Sacks FM.**
913 Dietary approaches to prevent and treat hypertension: a scientific statement from the
914 American Heart Association. *Hypertension* 47: 296-308, 2006.
- 915 12. **Arena R, Myers J, Aslam SS, Varughese EB, and Peberdy MA.** Peak VO₂
916 and VE/VCO₂ slope in patients with heart failure: a prognostic comparison.
917 *American heart journal* 147: 354-360, 2004.
- 918 13. **Arnold JT, Oliver SJ, Lewis-Jones TM, Wylie LJ, and Macdonald JH.**
919 Beetroot juice does not enhance altitude running performance in well-trained
920 athletes. *Applied physiology, nutrition, and metabolism = Physiologie appliquee,*
921 *nutrition et metabolisme* 40: 590-595, 2015.
- 922 14. **Askew CD, Green S, Walker PJ, Kerr GK, Green AA, Williams AD, and**
923 **Febbraio MA.** Skeletal muscle phenotype is associated with exercise tolerance in
924 patients with peripheral arterial disease. *J Vasc Surg* 41: 802-807, 2005.
- 925 15. **Aucouturier J, Boissiere J, Pawlak-Chaouch M, Cuvelier G, and Gamelin**
926 **FX.** Effect of dietary nitrate supplementation on tolerance to supramaximal intensity
927 intermittent exercise. *Nitric Oxide* 49: 16-25, 2015.

- 928 16. **BA. B.** Mechanisms of exercise intolerance in heart failure with preserved
929 ejection fraction. *Circulation journal : official journal of the Japanese Circulation*
930 *Society* 78: 20-32, 2014.
- 931 17. **Bailey S, Vanhatalo A, and Jones A.** Nitrate in Exercise Performance. In:
932 *Nitrite and Nitrate in Human Health and Disease* (second edition ed.), edited by
933 Bryan N and Loscalzo J. New York: Humana Press, 2017, p. 293-310.
- 934 18. **Bailey SJ, Fulford J, Vanhatalo A, Winyard PG, Blackwell JR, DiMenna**
935 **FJ, Wilkerson DP, Benjamin N, and Jones AM.** Dietary nitrate supplementation
936 enhances muscle contractile efficiency during knee-extensor exercise in humans. *J*
937 *Appl Physiol* 109: 135-148, 2010.
- 938 19. **Bailey SJ, Varnham RL, DiMenna FJ, Breese BC, Wylie LJ, and Jones**
939 **AM.** Inorganic nitrate supplementation improves muscle oxygenation, O(2) uptake
940 kinetics, and exercise tolerance at high but not low pedal rates. *Journal of applied*
941 *physiology (Bethesda, Md : 1985)* 118: 1396-1405, 2015.
- 942 20. **Bailey SJ, Winyard P, Vanhatalo A, Blackwell JR, DiMenna FJ, Wilkerson**
943 **DP, Tarr J, Benjamin N, and Jones AM.** Dietary nitrate supplementation reduces
944 the O2 cost of low-intensity exercise and enhances tolerance to high-intensity
945 exercise in humans. *J Appl Physiol* 107: 1144-1155, 2009.
- 946 21. **Bantle JP, Wylie-Rosett J, Albright AL, Apovian CM, Clark NG, Franz MJ,**
947 **Hoogwerf BJ, Lichtenstein AH, Mayer-Davis E, Mooradian AD, and Wheeler ML.**
948 Nutrition recommendations and interventions for diabetes: a position statement of
949 the American Diabetes Association. *Diabetes care* 31 Suppl 1: S61-78, 2008.
- 950 22. **Basu S, Azarova NA, Font MD, King SB, Hogg N, Gladwin MT, Shiva S,**
951 **and Kim-Shapiro DB.** Nitrite Reductase Activity of Cytochrome c. *Journal of*
952 *Biological Chemistry* 283: 32590-32597, 2008.

- 953 23. **Benjamin N, O'Driscoll F, Dougall H, Duncan C, Smith L, Golden M, and**
954 **McKenzie H.** Stomach NO synthesis. *Nature* 368: 502, 1994.
- 955 24. **Bescos R, Ferrer-Roca V, Galilea PA, Roig A, Drobnic F, Sureda A,**
956 **Martorell M, Cordova A, Tur JA, and Pons A.** Sodium nitrate supplementation
957 does not enhance performance of endurance athletes. *Medicine and science in*
958 *sports and exercise* 44: 2400-2409, 2012.
- 959 25. **Boorsma RK, Whitfield J, and Spriet LL.** Beetroot juice supplementation
960 does not improve performance of elite 1500-m runners. *Medicine and science in*
961 *sports and exercise* 46: 2326-2334, 2014.
- 962 26. **Borlaug BA.** Mechanisms of exercise intolerance in heart failure with
963 preserved ejection fraction. *Circulation journal : official journal of the Japanese*
964 *Circulation Society* 78: 20-32, 2014.
- 965 27. **Borlaug BA, Koepp KE, and Melenovsky V.** Sodium Nitrite Improves
966 Exercise Hemodynamics and Ventricular Performance in Heart Failure With
967 Preserved Ejection Fraction. *J Am Coll Cardiol* 66: 1672-1682, 2015.
- 968 28. **Bourdillon N, Fan J-L, Uva B, Muller H, Meyer P, and Kayser B.** Effect of
969 oral nitrate supplementation on pulmonary hemodynamics during exercise and time
970 trial performance in normoxia and hypoxia: a randomized controlled trial. *Frontiers in*
971 *Physiology* 6, 2015.
- 972 29. **Brass EP, Hiatt WR, and Green S.** Skeletal muscle metabolic changes in
973 peripheral arterial disease contribute to exercise intolerance: a point-counterpoint
974 discussion. *Vasc Med* 9: 293-301, 2004.
- 975 30. **Braun B, Eze P, Stephens BR, Hagobian TA, Sharoff CG, Chipkin SR,**
976 **and Goldstein B.** Impact of metformin on peak aerobic capacity. *Applied physiology,*

977 *nutrition, and metabolism = Physiologie appliquee, nutrition et metabolisme* 33: 61-
978 67, 2008.

979 31. **Breese BC, McNarry MA, Marwood S, Blackwell JR, Bailey SJ, and Jones**
980 **AM.** Beetroot juice supplementation speeds O₂ uptake kinetics and improves
981 exercise tolerance during severe-intensity exercise initiated from an elevated
982 metabolic rate. *American journal of physiology Regulatory, integrative and*
983 *comparative physiology* 305: R1441-1450, 2013.

984 32. **Breese BC, Poole DC, Okushima D, Bailey SJ, Jones AM, Kondo N,**
985 **Amano T, and Koga S.** The effect of dietary nitrate supplementation on the spatial
986 heterogeneity of quadriceps deoxygenation during heavy-intensity cycling.
987 *Physiological Reports* 5, 2017.

988 33. **Bridges HR, Jones AJ, Pollak MN, and Hirst J.** Effects of metformin and
989 other biguanides on oxidative phosphorylation in mitochondria. *The Biochemical*
990 *journal* 462: 475-487, 2014.

991 34. **Brown GC.** Regulation of mitochondrial respiration by nitric oxide inhibition of
992 cytochrome c oxidase. *Biochimica et Biophysica Acta (BBA) - Bioenergetics* 1504:
993 46-57, 2001.

994 35. **Brubaker P, Joo K, Stewart K, Fray B, Moore B, and Kitzman D.**
995 Chronotropic incompetence and its contribution to exercise intolerance in older heart
996 failure patients. *Journal of cardiopulmonary rehabilitation* 26: 86-89, 2006.

997 36. **Bui AL, Horwich TB, and Fonarow GC.** Epidemiology and risk profile of
998 heart failure. *Nature reviews Cardiology* 8: 30-41, 2011.

999 37. **Calbet JAL, Lundby C, Sander M, Robach P, Saltin B, and Boushel R.**
1000 Effects of ATP-induced leg vasodilation on $\dot{V}O_{2peak}$ and leg O₂ extraction during

1001 maximal exercise in humans. *American Journal of Physiology - Regulatory,*
1002 *Integrative and Comparative Physiology* 291: R447-R453, 2006.

1003 38. **Calvert JW and Lefer DJ.** Clinical translation of nitrite therapy for
1004 cardiovascular diseases. *Nitric Oxide* 22: 91-97, 2010.

1005 39. **Carlström M, Larsen FJ, Nyström T, Hezel M, Borniquel S, Weitzberg E,**
1006 **and Lundberg JO.** Dietary inorganic nitrate reverses features of metabolic
1007 syndrome in endothelial nitric oxide synthase-deficient mice. *Proceedings of the*
1008 *National Academy of Sciences* 107: 17716-17720, 2010.

1009 40. **Carriker CR, Vaughan RA, VanDusseldorp TA, Johnson KE, Beltz NM,**
1010 **McCormick JJ, Cole NH, and Gibson AL.** Nitrate-Containing Beetroot Juice
1011 Reduces Oxygen Consumption During Submaximal Exercise in Low but Not High
1012 Aerobically Fit Male Runners. *Journal of exercise nutrition & biochemistry* 20: 27-34,
1013 2016.

1014 41. **Celermajer DS, Sorensen KE, Georgakopoulos D, Bull C, Thomas O,**
1015 **Robinson J, and Deanfield JE.** Cigarette smoking is associated with dose-related
1016 and potentially reversable impairment of endothelium dependent dilation in healthy
1017 young adults. *Circulation* 88: 2149-2155, 1993.

1018 42. **Celermajer DS, Sorensen KE, Spiegelhalter DJ, Georgapoulos D,**
1019 **Robinson J, and Deanfield JE.** Aging is associated with endothelial dysfunction in
1020 healthy men years before the age-related decline in women. *Journal of the American*
1021 *College of Cardiology* 24: 471-476, 1994.

1022 43. **Cermak N, Gibala M, and van Loon L.** Nitrate supplementation's
1023 improvement of 10-km time-trial performance in trained cyclists. *International journal*
1024 *of sport nutrition and exercise metabolism* 22: 64-71, 2012.

- 1025 44. **Cermak NM, Hansen D, Kouw IW, van Dijk JW, Blackwell JR, Jones AM,**
1026 **Gibala MJ, and van Loon LJ.** A single dose of sodium nitrate does not improve oral
1027 glucose tolerance in patients with type 2 diabetes mellitus. *Nutrition research (New*
1028 *York, NY)* 35: 674-680, 2015.
- 1029 45. **Christensen PM, Nyberg M, and Bangsbo J.** Influence of nitrate
1030 supplementation on VO₂ kinetics and endurance of elite cyclists. *Scandinavian*
1031 *Journal of Medicine & Science in Sports* 23: e21-e31, 2013.
- 1032 46. **Chung CJ and Schulze PC.** Exercise in Patients with Heart Failure. *The*
1033 *Physician and Sportsmedicine* 39: 37-43, 2011.
- 1034 47. **Coats AJ.** The "muscle hypothesis" of chronic heart failure. *J Mol Cell Cardiol*
1035 28: 2255-2262, 1996.
- 1036 48. **Coggan A, Leibowitz J, Kadkhodayan A, Thomas D, Ramamurthy S,**
1037 **Spearie C, Waller S, and Farmer M.** Effect of acute dietary nitrate intake on
1038 maximal knee extensor speed and power in healthy men and women. *Nitric Oxide*
1039 48: 16-21, 2014.
- 1040 49. **Coggan AR, Leibowitz JL, Anderson Spearie C, Kadkhodayan A,**
1041 **Thomas DP, Ramamurthy S, Mahmood K, Park S, Waller S, Farmer M, and**
1042 **Peterson LR.** Acute Dietary Nitrate Intake Improves Muscle Contractile Function in
1043 Patients with Heart Failure: A Double-Blind, Placebo-Controlled, Randomized Trial.
1044 *Circulation: Heart Failure*, 2015.
- 1045 50. **Cohen RA.** Dysfunction of vascular endothelium in diabetes mellitus.
1046 *Circulation* 87: V67-V76, 1993.
- 1047 51. **Colberg SR, Sigal RJ, Fernhall B, Regensteiner JG, Blissmer BJ, Rubin**
1048 **RR, Chasan-Taber L, Albright AL, and Braun B.** Exercise and type 2 diabetes: the

1049 American College of Sports Medicine and the American Diabetes Association: joint
1050 position statement executive summary. *Diabetes care* 33: 2692-2696, 2010.

1051 52. **Copp SW, Holdsworth CT, Ferguson SK, Hirai DM, Poole DC, and Musch**
1052 **TI.** Muscle fibre-type dependence of neuronal nitric oxide synthase-mediated
1053 vascular control in the rat during high speed treadmill running. *J Physiol* 591: 2885-
1054 2896, 2013.

1055 53. **Corra U, Mezzani A, Bosimini E, and Giannuzzi P.** Prognostic value of
1056 time-related changes of cardiopulmonary exercise testing indices in stable chronic
1057 heart failure: a pragmatic and operative scheme. *European journal of cardiovascular*
1058 *prevention and rehabilitation : official journal of the European Society of Cardiology,*
1059 *Working Groups on Epidemiology & Prevention and Cardiac Rehabilitation and*
1060 *Exercise Physiology* 13: 186-192, 2006.

1061 54. **Cosby K, Partovi KS, Crawford JH, Patel RP, Reiter CD, Martyr S, Yang**
1062 **BK, Wacławski MA, Zalos G, Xu X, Huang KT, Shields H, Kim-Shapiro DB,**
1063 **Schechter AN, Cannon RO, and Gladwin MT.** Nitrite reduction to nitric oxide by
1064 deoxyhemoglobin vasodilates the human circulation. *Nature medicine* 9: 1498-1505,
1065 2003.

1066 55. **DeFronzo RA, Ferrannini E, Sato Y, Felig P, and Wahren J.** Synergistic
1067 interaction between exercise and insulin on peripheral glucose uptake. *The Journal*
1068 *of clinical investigation* 68: 1468-1474, 1981.

1069 56. **Deshmukh AS, Long YC, de Castro Barbosa T, Karlsson HK, Glund S,**
1070 **Zavadoski WJ, Gibbs EM, Koistinen HA, Wallberg-Henriksson H, and Zierath**
1071 **JR.** Nitric oxide increases cyclic GMP levels, AMP-activated protein kinase
1072 (AMPK) α 1-specific activity and glucose transport in human skeletal muscle.
1073 *Diabetologia* 53: 1142-1150, 2010.

1074 57. **Dhakal B, Malhotra R, Murphy R, Pappagianopoulos P, Baggish A,**
1075 **Weiner R, Houstis N, Eisman A, Hough S, and Lewis G.** Mechanisms of exercise
1076 intolerance in heart failure with preserved ejection fraction: the role of abnormal
1077 peripheral oxygen extraction. *Circulation Heart failure* 8: 286-294, 2015.

1078 58. **Doel JJ, Benjamin N, Hector MP, Rogers M, and Allaker RP.** Evaluation of
1079 bacterial nitrate reduction in the human oral cavity. *European Journal of Oral*
1080 *Sciences* 113: 14-19, 2005.

1081 59. **Donnelly J, Cowan DC, Yeoman DJ, Lucas SJ, Herbison GP, Thomas KN,**
1082 **Ainslie PN, and Taylor DR.** Exhaled nitric oxide and pulmonary artery pressures
1083 during graded ascent to high altitude. *Respiratory physiology & neurobiology* 177:
1084 213-217, 2011.

1085 60. **Duncan C, Dougall H, Johnston P, Green S, Brogan R, Leifert C, Smith L,**
1086 **Golden M, and Benjamin N.** Chemical generation of nitric oxide in the mouth from
1087 the enterosalivary circulation of dietary nitrate. *Nature medicine* 1: 546-551, 1995.

1088 61. **Duscha BD, Kraus WE, Keteyian SJ, Sullivan MJ, Green HJ, Schachat**
1089 **FH, Pippen AM, Brawner CA, Blank JM, and Annex BH.** Capillary density of
1090 skeletal muscle: a contributing mechanism for exercise intolerance in class II-III
1091 chronic heart failure independent of other peripheral alterations. *Journal of the*
1092 *American College of Cardiology* 33: 1956-1963, 1999.

1093 62. **Eggebeen J, Kim-Shapiro DB, Haykowsky M, Morgan TM, Basu S,**
1094 **Brubaker P, Rejeski J, and Kitzman DW.** One Week of Daily Dosing With Beetroot
1095 Juice Improves Submaximal Endurance and Blood Pressure in Older Patients
1096 With Heart Failure and Preserved Ejection Fraction. *JACC: Heart Failure* S2213-
1097 1779: Epub ahead of print, 2016.

1098 63. **Erzurum SC, Ghosh S, Janocha AJ, Xu W, Bauer S, Bryan NS, Tejero J,**
1099 **Hemann C, Hille R, Stuehr DJ, Feelisch M, and Beall CM.** Higher blood flow and
1100 circulating NO products offset high-altitude hypoxia among Tibetans. *Proceedings of*
1101 *the National Academy of Sciences* 104: 17593-17598, 2007.

1102 64. **Esposito F, Mathieu-Costello O, Shabetai R, Wagner P, and Richardson**
1103 **R.** Limited maximal exercise capacity in patients with chronic heart failure:
1104 partitioning the contributors. *Journal of the American College of Cardiology* 55: 1945-
1105 1954, 2010.

1106 65. **Ferguson S, Holdsworth C, Wright J, Fees A, Musch T, and Poole D.**
1107 Impact of nitrate supplementation via beetroot juice on capillary hemodynamics in
1108 skeletal muscle of rats in chronic heart failure (1106.16). *The FASEB Journal* 28,
1109 2014.

1110 66. **Ferguson SK, Hirai DM, Copp SW, Holdsworth CT, Allen JD, Jones AM,**
1111 **Musch TI, and Poole DC.** Impact of dietary nitrate supplementation via beetroot
1112 juice on exercising muscle vascular control in rats. *The Journal of Physiology* 591:
1113 547-557, 2013.

1114 67. **Ferguson SK, Holdsworth CT, Wright JL, Fees AJ, Allen JD, Jones AM,**
1115 **Musch TI, and Poole DC.** Microvascular oxygen pressures in muscles comprised of
1116 different fiber types: Impact of dietary nitrate supplementation. *Nitric Oxide* 48: 38-
1117 43, 2015.

1118 68. **Fowkes FGR, Rudan D, Rudan I, Aboyans V, Denenberg JO, McDermott**
1119 **MM, Norman PE, Sampson UKA, Williams LJ, Mensah GA, and Criqui MH.**
1120 Comparison of global estimates of prevalence and risk factors for peripheral artery
1121 disease in 2000 and 2010: a systematic review and analysis. *The Lancet* 382: 1329-
1122 1340, 2013.

1123 69. **Fox CS, Coady S, Sorlie PD, D'Agostino RB, Sr., Pencina MJ, Vasan RS,**
1124 **Meigs JB, Levy D, and Savage PJ.** Increasing cardiovascular disease burden due
1125 to diabetes mellitus: the Framingham Heart Study. *Circulation* 115: 1544-1550, 2007.

1126 70. **Furchgott R and Bhadrakom S.** Reactions of strips of rabbit aorta to
1127 epinephrine, isopropylarterenol, sodium nitrite and other drugs. *J Pharmacol Exp*
1128 *Ther* 108: 129-143, 1953.

1129 71. **Gee LC and Ahluwalia A.** Dietary Nitrate Lowers Blood Pressure:
1130 Epidemiological, Pre-clinical Experimental and Clinical Trial Evidence. *Current*
1131 *Hypertension Reports* 18: 17, 2016.

1132 72. **Ghofrani HA, Osterloh IH, and Grimminger F.** Sildenafil: from angina to
1133 erectile dysfunction to pulmonary hypertension and beyond. *Nature reviews Drug*
1134 *discovery* 5: 689-702, 2006.

1135 73. **Ghosh SM, Kapil V, Fuentes-Calvo I, Bubbs KJ, Pearl V, Milsom AB,**
1136 **Khambata R, Maleki-Toyserkani S, Yousuf M, Benjamin N, Webb AJ, Caulfield**
1137 **MJ, Hobbs AJ, and Ahluwalia A.** Enhanced Vasodilator Activity of Nitrite in
1138 Hypertension: Critical Role for Erythrocytic Xanthine Oxidoreductase and
1139 Translational Potential. *Hypertension* 61: 1091-1102, 2013.

1140 74. **Gilchrist M, Winyard PG, Aizawa K, Anning C, Shore A, and Benjamin N.**
1141 Effect of dietary nitrate on blood pressure, endothelial function, and insulin sensitivity
1142 in type 2 diabetes. *Free Radical Biology and Medicine* 60: 89-97, 2013.

1143 75. **Gladwin MT, Shelhamer JH, Schechter AN, Pease-Fye ME, Wacławski**
1144 **MA, Panza JA, Ognibene FP, and Cannon RO.** Role of circulating nitrite and S-
1145 nitrosohemoglobin in the regulation of regional blood flow in humans. *Proceedings of*
1146 *the National Academy of Sciences* 97: 11482-11487, 2000.

- 1147 76. **Glean AA, Ferguson SK, Holdsworth CT, Colburn TD, Wright JL, Fees**
1148 **AJ, Hageman KS, Poole DC, and Musch TI.** Effects of nitrite infusion on skeletal
1149 muscle vascular control during exercise in rats with chronic heart failure. *Am J*
1150 *Physiol Heart Circ Physiol* 309: H1354-1360, 2015.
- 1151 77. **Govoni M, Jansson EA, Weitzberg E, and Lundberg JO.** The increase in
1152 plasma nitrite after a dietary nitrate load is markedly attenuated by an antibacterial
1153 mouthwash. *Nitric Oxide* 19: 333-337, 2008.
- 1154 78. **Groen BB, Hamer HM, Snijders T, van Kranenburg J, Frijns D, Vink H,**
1155 **and van Loon LJ.** Skeletal muscle capillary density and microvascular function are
1156 compromised with aging and type 2 diabetes. *Journal of applied physiology*
1157 *(Bethesda, Md : 1985)* 116: 998-1005, 2014.
- 1158 79. **Guimaraes D, Reyes C, and Shiva S.** The Mitochondrion: A Physiological
1159 Target of Nitrite. In: *Nitrite and Nitrate in Human Health and Disease* (second edition
1160 ed.), edited by Bryan N and Loscalzo J. New York: Humana Press, 2017.
- 1161 80. **Guzik TJ, Mussa S, Gastaldi D, Sadowski J, Ratnatunga C, Pillai R, and**
1162 **Channon KM.** Mechanisms of increased vascular superoxide production in human
1163 diabetes mellitus: role of NAD(P)H oxidase and endothelial nitric oxide synthase.
1164 *Circulation* 105: 1656-1662, 2002.
- 1165 81. **Haider G and Folland JP.** Nitrate supplementation enhances the contractile
1166 properties of human skeletal muscle. *Medicine and science in sports and exercise*
1167 46: 2234-2243, 2014.
- 1168 82. **Haykowsky M, Brubaker P, John J, Stewart K, Morgan T, and Kitzman D.**
1169 Determinants of exercise intolerance in elderly heart failure patients with preserved
1170 ejection fraction. *Journal of the American College of Cardiology* 58: 265-274, 2011.

- 1171 83. **Heinonen I, Saltin B, Hellsten Y, and Kalliokoski KK.** The effect of nitric
1172 oxide synthase inhibition with and without inhibition of prostaglandins on blood flow
1173 in different human skeletal muscles. *Eur J Appl Physiol* 117: 1175-1180, 2017.
- 1174 84. **Heinonen I, Saltin B, Kemppainen J, Sipila HT, Oikonen V, Nuutila P,**
1175 **Knuuti J, Kalliokoski K, and Hellsten Y.** Skeletal muscle blood flow and oxygen
1176 uptake at rest and during exercise in humans: a pet study with nitric oxide and
1177 cyclooxygenase inhibition. *American journal of physiology Heart and circulatory*
1178 *physiology* 300: H1510-1517, 2011.
- 1179 85. **Heinonen I, Wendelin-Saarenhovi M, Kaskinoro K, Knuuti J, Scheinin M,**
1180 **and Kalliokoski KK.** Inhibition of α -adrenergic tone disturbs the distribution of blood
1181 flow in the exercising human limb. *American Journal of Physiology - Heart and*
1182 *Circulatory Physiology* 305: H163-H172, 2013.
- 1183 86. **Heiss C, Meyer C, Totzeck M, Hendgen-Cotta UB, Heinen Y, Luedike P,**
1184 **Keymel S, Ayoub N, Lundberg JO, Weitzberg E, Kelm M, and Rassaf T.** Dietary
1185 inorganic nitrate mobilizes circulating angiogenic cells. *Free radical biology &*
1186 *medicine* 52: 1767-1772, 2012.
- 1187 87. **Hendgen-Cotta U, Luedike P, Totzeck M, Kropp M, Schicho A, Stock P,**
1188 **Rammos C, Niessen M, Heiss C, Lundberg J, Weitzberg E, Kelm M, and Rassaf**
1189 **T.** Dietary Nitrate Supplementation Improves Revascularization in Chronic Ischemia.
1190 *Circulation* 126: 1983-1992, 2012.
- 1191 88. **Hennis PJ, Mitchell K, Gilbert-Kawai E, Bountziouka V, Wade A, Feelisch**
1192 **M, Grocott MP, and Martin DS.** Effects of dietary nitrate supplementation on
1193 symptoms of acute mountain sickness and basic physiological responses in a group
1194 of male adolescents during ascent to Mount Everest Base Camp. *Nitric Oxide* 60:
1195 24-31, 2016.

- 1196 89. **Hernandez A, Schiffer TA, Ivarsson N, Cheng AJ, Bruton JD, Lundberg**
1197 **JO, Weitzberg E, and Westerblad H.** Dietary nitrate increases tetanic $[Ca^{2+}]_i$ and
1198 contractile force in mouse fast-twitch muscle. *J Physiol* 590: 3575-3583, 2012.
- 1199 90. **Hezel MP, Liu M, Schiffer TA, Larsen FJ, Checa A, Wheelock CE,**
1200 **Carlstrom M, Lundberg JO, and Weitzberg E.** Effects of long-term dietary nitrate
1201 supplementation in mice. *Redox biology* 5: 234-242, 2015.
- 1202 91. **Hiatt WR.** Medical Treatment of Peripheral Arterial Disease and Claudication.
1203 *N Engl J Med* 344: 1608-1621, 2001.
- 1204 92. **Hiatt WR, Regensteiner JG, Hargarten ME, Wolfel EE, and Brass EP.**
1205 Benefit of exercise conditioning for patients with peripheral arterial disease.
1206 *Circulation* 81: 602-609, 1990.
- 1207 93. **Hiatt WR, Regensteiner JG, Wolfel EE, Carry MR, and Brass EP.** Effect of
1208 exercise training on skeletal muscle histology and metabolism in peripheral arterial
1209 disease. *J Appl Physiol* 81: 780-788, 1996.
- 1210 94. **Hirai DM, Zelt JT, Jones JH, Castanhas LG, Bentley RF, Earle W, Staples**
1211 **P, Tschakovsky ME, McCans J, O'Donnell DE, and Neder JA.** Dietary nitrate
1212 supplementation and exercise tolerance in patients with heart failure with reduced
1213 ejection fraction. *American journal of physiology Regulatory, integrative and*
1214 *comparative physiology* 312: R13-r22, 2017.
- 1215 95. **Hord NG, Tang Y, and Bryan NS.** Food sources of nitrates and nitrites: the
1216 physiologic context for potential health benefits. *The American Journal of Clinical*
1217 *Nutrition* 90: 1-10, 2009.
- 1218 96. **Hunter CJ, Dejam A, Blood AB, Shields H, Kim-Shapiro DB, Machado RF,**
1219 **Tarekegn S, Mulla N, Hopper AO, Schechter AN, Power GG, and Gladwin MT.**

1220 Inhaled nebulized nitrite is a hypoxia-sensitive NO-dependent selective pulmonary
1221 vasodilator. *Nature medicine* 10: 1122-1127, 2004.

1222 97. **Hyde ER, Andrade F, Vaksman Z, Parthasarathy K, Jiang H,**
1223 **Parthasarathy DK, Torregrossa AC, Tribble G, Kaplan HB, Petrosino JF, and**
1224 **Bryan NS.** Metagenomic Analysis of Nitrate-Reducing Bacteria in the Oral Cavity:
1225 Implications for Nitric Oxide Homeostasis. *PLoS ONE* 9: e88645, 2014.

1226 98. **Inzucchi S and Sherwin R.** The prevention of type 2 diabetes mellitus.
1227 *Endocrinol Metab Clin North Am* 34: 199-219, 2005.

1228 99. **James PE, Lang D, Tufnell-Barret T, Milsom AB, and Frenneaux MP.**
1229 Vasorelaxation by Red Blood Cells and Impairment in Diabetes: Reduced Nitric
1230 Oxide and Oxygen Delivery by Glycated Hemoglobin. *Circulation research* 94: 976-
1231 983, 2004.

1232 100. **James PE, Willis GR, Allen JD, Winyard PG, and Jones AM.** Nitrate
1233 pharmacokinetics: Taking note of the difference. *Nitric Oxide*, 2015.

1234 101. **Janocha AJ, Koch CD, Tiso M, Ponchia A, Doctor A, Gibbons L, Gaston**
1235 **B, Beall CM, and Erzurum SC.** Nitric Oxide during Altitude Acclimatization. *New*
1236 *England Journal of Medicine* 365: 1942-1944, 2011.

1237 102. **Ji LL.** Modulation of skeletal muscle antioxidant defense by exercise: Role of
1238 redox signaling. *Free radical biology & medicine* 44: 142-152, 2008.

1239 103. **Jiang H, Torregrossa AC, Potts A, Pierini D, Aranke M, Garg HK, and**
1240 **Bryan NS.** Dietary nitrite improves insulin signaling through GLUT4 translocation.
1241 *Free radical biology & medicine* 67: 51-57, 2014.

1242 104. **Jones A.** Dietary Nitrate Supplementation and Exercise Performance. *Sports*
1243 *Med* 44: S35-S45, 2014.

1244 105. **Jones A.** Influence of Dietary Nitrate on the Physiological Determinants of
1245 Exercise Performance: A Critical Review. *J Applied Physiol-Nut, Metab*, 2014.

1246 106. **Jonvik KL, Nyakayiru J, van Loon LJ, and Verdijk LB.** Can elite athletes
1247 benefit from dietary nitrate supplementation? *Journal of applied physiology*
1248 *(Bethesda, Md : 1985)* 119: 759-761, 2015.

1249 107. **Joshi KJ, Ascherio A, E. MJ, and et al.** Fruit and vegetable intake in
1250 relation to risk of ischemic stroke. *JAMA* 282: 1233-1239, 1999.

1251 108. **Joshi KJ, Hu FB, Manson JE, Stampfer MJ, Rimm EB, Speizer FE,**
1252 **Colditz G, Ascherio A, Rosner B, Spiegelman D, and Willett WC.** The Effect of
1253 Fruit and Vegetable Intake on Risk for Coronary Heart Disease. *Ann Intern Med* 134:
1254 1106-1114, 2001.

1255 109. **Kahn SE, Hull RL, and Utzschneider KM.** Mechanisms linking obesity to
1256 insulin resistance and type 2 diabetes. *Nature* 444: 840-846, 2006.

1257 110. **Kamga Pride C, Mo L, Quesnelle K, Dagda RK, Murillo D, Geary L, Corey**
1258 **C, Portella R, Zharikov S, St Croix C, Maniar S, Chu CT, Khoo NK, and Shiva S.**
1259 Nitrite activates protein kinase A in normoxia to mediate mitochondrial fusion and
1260 tolerance to ischaemia/reperfusion. *Cardiovasc Res* 101: 57-68, 2014.

1261 111. **Kapil V, Haydar SMA, Pearl V, Lundberg JO, Weitzberg E, and Ahluwalia**
1262 **A.** Physiological role for nitrate-reducing oral bacteria in blood pressure control. *Free*
1263 *Radical Biology and Medicine* 55: 93-100, 2013.

1264 112. **Kapil V, Khambata RS, Robertson A, Caulfield MJ, and Ahluwalia A.**
1265 Dietary Nitrate Provides Sustained Blood Pressure Lowering in Hypertensive
1266 Patients: A Randomized, Phase 2, Double-Blind, Placebo-Controlled Study.
1267 *Hypertension* 65: 320-327, 2015.

1268 113. **Keen JT, Levitt EL, Hodges GJ, and Wong BJ.** Short-term dietary nitrate
1269 supplementation augments cutaneous vasodilatation and reduces mean arterial
1270 pressure in healthy humans. *Microvascular research* 98: 48-53, 2015.

1271 114. **Kelley DE, He J, Menshikova EV, and Ritov VB.** Dysfunction of
1272 mitochondria in human skeletal muscle in type 2 diabetes. *Diabetes* 51: 2944-2950,
1273 2002.

1274 115. **Kelly J, Vanhatalo A, Bailey SJ, Wylie LJ, Tucker C, List S, Winyard PG,**
1275 **and Jones AM.** Dietary nitrate supplementation: effects on plasma nitrite and
1276 pulmonary O₂ uptake dynamics during exercise in hypoxia and normoxia. *Am J*
1277 *Physiol Regul Integr Comp Physiol* 307: R920-R930, 2014.

1278 116. **Kenjale AA, Ham KL, Stabler T, Robbins JL, Johnson JL, VanBruggen M,**
1279 **Privette G, Yim E, Kraus WE, and Allen JD.** Dietary Nitrate Supplementation
1280 Enhances Exercise Performance in Peripheral Arterial Disease. *Journal of Applied*
1281 *Physiology* 110: 1582-1591, 2011.

1282 117. **Khoo NK, Mo L, Zharikov S, Kamga-Pride C, Quesnelle K, Golin-Bisello**
1283 **F, Li L, Wang Y, and Shiva S.** Nitrite augments glucose uptake in adipocytes
1284 through the protein kinase A-dependent stimulation of mitochondrial fusion. *Free*
1285 *radical biology & medicine* 70: 45-53, 2014.

1286 118. **Kitzman DW and Groban L.** EXERCISE INTOLERANCE. *Heart failure*
1287 *clinics* 4: 99-115, 2008.

1288 119. **Kitzman DW, Nicklas B, Kraus WE, Lyles MF, Eggebeen J, Morgan TM,**
1289 **and Haykowsky M.** Skeletal muscle abnormalities and exercise intolerance in older
1290 patients with heart failure and preserved ejection fraction. *American journal of*
1291 *physiology Heart and circulatory physiology* 306: H1364-1370, 2014.

1292 120. **Kleinbongard P, Dejam A, Lauer T, Jax T, Kerber S, Gharini P, Balzer J,**
1293 **Zotz RB, Scharf RE, and Willers R.** Plasma nitrite concentrations reflect the degree
1294 of endothelial dysfunction in humans. *Free Radical Biology and Medicine* 40: 295-
1295 302, 2006.

1296 121. **Kumar D, Branch BG, Pattillo CB, Hood J, Thoma S, Simpson S, Illum S,**
1297 **Arora N, Chidlow JH, Langston W, Teng X, Lefer DJ, Patel RP, and Kevil CG.**
1298 Chronic sodium nitrite therapy augments ischemia-induced angiogenesis and
1299 arteriogenesis. *Proceedings of the National Academy of Sciences* 105: 7540-7545,
1300 2008.

1301 122. **Lam CS, Donal E, Kraigher-Krainer E, and Vasan RS.** Epidemiology and
1302 clinical course of heart failure with preserved ejection fraction. *European journal of*
1303 *heart failure* 13: 18-28, 2011.

1304 123. **Lane SC, Hawley JA, Desbrow B, Jones AM, Blackwell JR, Ross ML,**
1305 **Zemski AJ, and Burke LM.** Single and combined effects of beetroot juice and
1306 caffeine supplementation on cycling time trial performance. *Applied Physiology,*
1307 *Nutrition, and Metabolism* 39: 1050-1057, 2013.

1308 124. **Lansley KE, Winyard PG, Bailey SJ, Vanhatalo A, Wilkerson DP,**
1309 **Blackwell JR, Gilchrist M, Benjamin N, and Jones AM.** Acute Dietary Nitrate
1310 Supplementation Improves Cycling Time Trial Performance. *Medicine and science in*
1311 *sports and exercise* 43: 1125-1131, 2011.

1312 125. **Lansley KE, Winyard PG, Fulford J, Vanhatalo A, Bailey SJ, Blackwell**
1313 **JR, DiMenna FJ, Gilchrist M, Benjamin N, and Jones AM.** Dietary nitrate
1314 supplementation reduces the O₂ cost of walking and running: a placebo-controlled
1315 study. *Journal of Applied Physiology* 110: 591-600, 2011.

1316 126. **Lara J, Ashor AW, Oggioni C, Ahluwalia A, Mathers JC, and Siervo M.**
1317 Effects of inorganic nitrate and beetroot supplementation on endothelial function: a
1318 systematic review and meta-analysis. *European journal of nutrition* 55: 451-459,
1319 2016.

1320 127. **Larsen F, Schiffer T, Borniquel S, Sahlin K, Ekblom B, Lundberg J, and**
1321 **Weitzberg E.** Dietary inorganic nitrate improves mitochondrial efficiency in humans.
1322 *Cell Metabolism* 13: 149-159, 2011.

1323 128. **Larsen FJ, Ekblom B, Sahlin K, Lundberg JO, and Weitzberg E.** Effects of
1324 dietary nitrate on blood pressure in healthy volunteers. *New England Journal of*
1325 *Medicine* 355: 2792-2793, 2006.

1326 129. **Larsen FJ, Weitzberg E, Lundberg JO, and Ekblom B.** Dietary nitrate
1327 reduces maximal oxygen consumption while maintaining work performance in
1328 maximal exercise. *Free Radical Biology and Medicine* 48: 342-347, 2010.

1329 130. **Larsen FJ, Weitzberg E, Lundberg JO, and Ekblom B.** Effects of dietary
1330 nitrate on oxygen cost during exercise. *Acta Physiologica* 191: 59-66, 2007.

1331 131. **Lloyd-Jones D, Adams RJ, Brown TM, Carnethon M, Dai S, De Simone G,**
1332 **Ferguson TB, Ford E, Furie K, Gillespie C, Go A, Greenlund K, Haase N,**
1333 **Hailpern S, Ho PM, Howard V, Kissela B, Kittner S, Lackland D, Lisabeth L,**
1334 **Marelli A, McDermott MM, Meigs J, Mozaffarian D, Mussolino M, Nichol G,**
1335 **Roger VL, Rosamond W, Sacco R, Sorlie P, Stafford R, Thom T, Wasserthiel-**
1336 **Smoller S, Wong ND, Wylie-Rosett J, American Heart Association Statistics C,**
1337 **and Stroke Statistics S.** Executive summary: heart disease and stroke statistics--
1338 2010 update: a report from the American Heart Association. *Circulation* 121: 948-
1339 954, 2010.

1340 132. **Lundberg JO and Govoni M.** Inorganic nitrate is a possible source for
1341 systemic generation of nitric oxide. *Free Radical Biology and Medicine* 37: 395-400,
1342 2004.

1343 133. **Lundberg JO and Weitzberg E.** NO Generation From Nitrite and Its Role in
1344 Vascular Control. *Arterioscler Thromb Vasc Biol* 25: 915-922, 2005.

1345 134. **Lundberg JO, Weitzberg E, and Gladwin MT.** The nitrate-nitrite-nitric oxide
1346 pathway in physiology and therapeutics. *Nature reviews Drug discovery* 7: 156-167,
1347 2008.

1348 135. **Lundberg JON, Weitzberg E, Lundberg JM, and Alving K.** Intra gastric
1349 Nitric-Oxide Production in Humans - Measurements in Expelled Air. *Gut* 35: 1543-
1350 1546, 1994.

1351 136. **MacLeod KE, Nugent SF, Barr SI, Koehle MS, Sporer BC, and MacInnis**
1352 **MJ.** Acute Beetroot Juice Supplementation Does Not Improve Cycling Performance
1353 in Normoxia or Moderate Hypoxia. *International journal of sport nutrition and*
1354 *exercise metabolism* 25: 359-366, 2015.

1355 137. **Mancini DM, Eisen H, Kussmaul W, Mull R, Edmunds LH, Jr., and Wilson**
1356 **JR.** Value of peak exercise oxygen consumption for optimal timing of cardiac
1357 transplantation in ambulatory patients with heart failure. *Circulation* 83: 778-786,
1358 1991.

1359 138. **Mannarino E, Pasqualini L, Menna M, Maragoni G, and Orlandi U.** Effects
1360 of physical training on peripheral vascular disease: a controlled study. *Angiology* 40:
1361 5-10, 1989.

1362 139. **Maréchal G and Gailly P.** Effects of nitric oxide on the contraction of skeletal
1363 muscle. *Cellular and Molecular Life Sciences CMLS* 55: 1088-1102, 1999.

1364 140. **Marti CN, Gheorghiade M, Kalogeropoulos AP, Georgiopoulou VV,**
1365 **Quyyumi AA, and Butler J.** Endothelial dysfunction, arterial stiffness, and heart
1366 failure. *Journal of the American College of Cardiology* 60: 1455-1469, 2012.

1367 141. **Masschelein E, Van Thienen R, Wang X, Van Schepdael A, Thomis M,**
1368 **and Hespel P.** Dietary nitrate improves muscle but not cerebral oxygenation status
1369 during exercise in hypoxia. *Journal of applied physiology (Bethesda, Md : 1985)* 113:
1370 736-745, 2012.

1371 142. **McDermott MM, Guralnik JM, Criqui MH, Liu K, Kibbe MR, and Ferrucci**
1372 **L.** Six-Minute Walk Is a Better Outcome Measure Than Treadmill Walking Tests in
1373 Therapeutic Trials of Patients With Peripheral Artery DiseaseResponse to
1374 McDermott. *Circulation* 130: 61-68, 2014.

1375 143. **McIlvenna LC, Monaghan C, Liddle L, Fernandez BO, Feelisch M,**
1376 **Muggeridge DJ, and Easton C.** Beetroot juice versus chard gel: A pharmacokinetic
1377 and pharmacodynamic comparison of nitrate bioavailability. *Nitric Oxide* 64: 61-67,
1378 2017.

1379 144. **McMahon NF, Leveritt MD, and Pavey TG.** The Effect of Dietary Nitrate
1380 Supplementation on Endurance Exercise Performance in Healthy Adults: A
1381 Systematic Review and Meta-Analysis. *Sports Med* 47: 735-756, 2017.

1382 145. **Meyer B, Mortl D, Strecker K, Hulsmann M, Kulemann V, Neunteufl T,**
1383 **Pacher R, and Berger R.** Flow-mediated vasodilation predicts outcome in patients
1384 with chronic heart failure: comparison with B-type natriuretic peptide. *J Am Coll*
1385 *Cardiol* 46: 1011-1018, 2005.

1386 146. **Miller GD, Marsh AP, Dove RW, Beavers D, Presley T, Bechtold E, King**
1387 **SB, and Kim-Shapiro DK.** Plasma nitrate and nitrite are increased by a high-nitrate

1388 supplement but not by high-nitrate foods in older adults. *Nutrition Research* 32: 160-
1389 168, 2012.

1390 147. **Milsom AB, Jon C, Goodfellow J, Frenneaux MP, Peters J, and James**
1391 **PE.** Abnormal metabolic fate of nitric oxide in Type I diabetes mellitus. *Diabetologia*
1392 45: 1515-1522, 2002.

1393 148. **Mo L, Wang Y, Geary L, Corey C, Alef MJ, Beer-Stolz D, Zuckerbraun BS,**
1394 **and Shiva S.** Nitrite activates AMP kinase to stimulate mitochondrial biogenesis
1395 independent of soluble guanylate cyclase. *Free radical biology & medicine* 53: 1440-
1396 1450, 2012.

1397 149. **Monnier L, Mas E, Ginet C, Michel F, Villon L, Cristol JP, and Colette C.**
1398 Activation of oxidative stress by acute glucose fluctuations compared with sustained
1399 chronic hyperglycemia in patients with type 2 diabetes. *Jama* 295: 1681-1687, 2006.

1400 150. **Morrish NJ, Wang SL, Stevens LK, Fuller JH, and Keen H.** Mortality and
1401 causes of death in the WHO Multinational Study of Vascular Disease in Diabetes.
1402 *Diabetologia* 44 Suppl 2: S14-21, 2001.

1403 151. **Muggeridge D, Howe C, Spendiff O, Pedlar C, James P, and Easton C.** A
1404 Single Dose of Beetroot Juice Enhances Cycling Performance in Simulated Altitude.
1405 *Medicine and science in sports and exercise* 46: 143-150, 2013.

1406 152. **Muggeridge DJ, Howe CC, Spendiff O, Pedlar C, James PE, and Easton**
1407 **C.** The effects of a single dose of concentrated beetroot juice on performance in
1408 trained flatwater kayakers. *International journal of sport nutrition and exercise*
1409 *metabolism* 23: 498-506, 2013.

1410 153. **Murphy TP, Cutlip DE, Regensteiner JG, Mohler ER, Cohen DJ, Reynolds**
1411 **MR, Massaro JM, Lewis BA, Cerezo J, Oldenburg NC, Thum CC, Goldberg S,**
1412 **Jaff MR, Steffes MW, Comerota AJ, Ehrman J, Treat-Jacobson D, Walsh ME,**

1413 **Collins T, Badenhop DT, Bronas U, Hirsch AT, and Investigators Cs.** Supervised
1414 exercise versus primary stenting for claudication resulting from aortoiliac peripheral
1415 artery disease: six-month outcomes from the claudication: exercise versus
1416 endoluminal revascularization (CLEVER) study. *Circulation* 3: 130-139, 2012.

1417 154. **Murphy TP, Cutlip DE, Regensteiner JG, Mohler Iii ER, Cohen DJ,**
1418 **Reynolds MR, Massaro JM, Lewis BA, Cerezo J, Oldenburg NC, Thum CC, Jaff**
1419 **MR, Comerota AJ, Steffes MW, Abrahamsen IH, Goldberg S, and Hirsch AT.**
1420 Supervised Exercise, Stent Revascularization, or Medical Therapy for Claudication
1421 Due to Aortoiliac Peripheral Artery Disease: The CLEVER Study. *Journal of the*
1422 *American College of Cardiology* 65: 999-1009, 2015.

1423 155. **Napoli C and Ignarro LJ.** Nitric oxide and pathogenic mechanisms involved
1424 in the development of vascular diseases. *Archives of pharmacal research* 32: 1103-
1425 1108, 2009.

1426 156. **Nelson MD, Rosenberry R, Barresi R, Tsimerinov EI, Rader F, Tang X,**
1427 **Mason ON, Schwartz A, Stabler T, Shidban S, Mobaligh N, Hogan S, Elashoff R,**
1428 **Allen JD, and Victor RG.** Sodium nitrate alleviates functional muscle ischemia in
1429 patients with Becker muscular dystrophy. *The Journal of Physiology*: n/a-n/a, 2015.

1430 157. **Nohl H, Staniek K, Sobhian B, Bahrami S, Redl H, and Kozlov A.**
1431 Mitochondria recycle nitrite back to the bioregulator nitric monoxide. *Acta Biochim*
1432 *Pol* 47: 913-921, 2000.

1433 158. **O'Neill JO, Young JB, Pothier CE, and Lauer MS.** Peak oxygen
1434 consumption as a predictor of death in patients with heart failure receiving beta-
1435 blockers. *Circulation* 111: 2313-2318, 2005.

1436 159. **Oberbach A, Bossenz Y, Lehmann S, Niebauer J, Adams V, Paschke R,**
1437 **Schon MR, Bluher M, and Punkt K.** Altered fiber distribution and fiber-specific

glycolytic and oxidative enzyme activity in skeletal muscle of patients with type 2 diabetes. *Diabetes care* 29: 895-900, 2006.

160. **Ohtake K, Nakano G, Ehara N, Sonoda K, Ito J, Uchida H, and Kobayashi J.** Dietary nitrite supplementation improves insulin resistance in type 2 diabetic KKA(y) mice. *Nitric Oxide* 44: 31-38, 2015.

161. **Olsen P, Gustafsen J, Rasmussen L, and Lorentzen J.** Long-term results after arterial surgery for arteriosclerosis of the lower limbs in young adults. *Eur J Vasc Surg* 2: 15-18, 1988.

162. **Omar SA, Webb AJ, Lundberg JO, and Weitzberg E.** Therapeutic effects of inorganic nitrate and nitrite in cardiovascular and metabolic diseases. *Journal of Internal Medicine* 279: 315-336, 2015.

163. **Padilla DJ, McDonough P, Behnke BJ, Kano Y, Hageman KS, Musch TI, and Poole DC.** Effects of Type II diabetes on capillary hemodynamics in skeletal muscle. *American journal of physiology Heart and circulatory physiology* 291: H2439-2444, 2006.

164. **Padilla DJ, McDonough P, Behnke BJ, Kano Y, Hageman KS, Musch TI, and Poole DC.** Effects of Type II diabetes on muscle microvascular oxygen pressures. *Respiratory physiology & neurobiology* 156: 187-195, 2007.

165. **Palmer AJ, Bulpitt CJ, Fletcher AE, Beevers DG, Coles EC, Ledingham JG, O'Riordan PW, Petrie JC, Rajagopalan BE, Webster J, and et al.** Relation between blood pressure and stroke mortality. *Hypertension* 20: 601-605, 1992.

166. **Paul AA, Dkhar SA, Kamalanathan S, Thabah MM, George M, Chandrasekaran I, Gunaseelan V, and Selvarajan S.** Effect of metformin on exercise capacity in metabolic syndrome. *Diabetes & metabolic syndrome*: S1871-4021, 2017.

1463 167. **Peacock O, Tjønnå A, James P, Wisløff U, Welde B, Böhlke N, Smith A,**
1464 **Stokes K, Cook C, and Sandbakk O.** Dietary nitrate does not enhance running
1465 performance in elite cross-country skiers. *Medicine and science in sports and*
1466 *exercise* 44: 2213-2219, 2012.

1467 168. **Peeling P, Cox GR, Bullock N, and Burke LM.** Beetroot Juice Improves On-
1468 Water 500 M Time-Trial Performance, and Laboratory-Based Paddling Economy in
1469 National and International-Level Kayak Athletes. *International journal of sport*
1470 *nutrition and exercise metabolism* 25: 278-284, 2015.

1471 169. **Peleli M, Hezel M, Zollbrecht C, Persson AE, Lundberg JO, Weitzberg E,**
1472 **Fredholm BB, and Carlstrom M.** In adenosine A2B knockouts acute treatment with
1473 inorganic nitrate improves glucose disposal, oxidative stress, and AMPK signaling in
1474 the liver. *Front Physiol* 6: 222, 2015.

1475 170. **Perera S, Mody SH, Woodman RC, and Studenski SA.** Meaningful Change
1476 and Responsiveness in Common Physical Performance Measures in Older Adults.
1477 *Journal of the American Geriatrics Society* 54: 743-749, 2006.

1478 171. **Pernow B and Zetterquist S.** Metabolic evaluation of the leg blood flow in
1479 claudicating patients with arterial obstructions at different levels. *Scand J Clin Lab*
1480 *Invest* 21: 277-287, 1968.

1481 172. **Piepoli MF and Coats AJ.** The 'skeletal muscle hypothesis in heart failure'
1482 revised. *European heart journal* 34: 486-488, 2013.

1483 173. **Pina IL.** Exercise and Heart Failure: A Statement From the American Heart
1484 Association Committee on Exercise, Rehabilitation, and Prevention. *Circulation* 107:
1485 1210-1225, 2003.

1486 174. **Poole DC and Richardson RS.** Determinants of oxygen uptake. Implications
1487 for exercise testing. *Sports Med* 24: 308-320, 1997.

1488 175. **Porcelli S, Pugliese L, Rejc E, Pavei G, Bonato M, Montorsi M, La Torre**
1489 **A, Rasica L, and Marzorati M.** Effects of a Short-Term High-Nitrate Diet on
1490 Exercise Performance. *Nutrients* 8, 2016.

1491 176. **Porcelli S, Ramaglia M, Bellistri G, Pavei G, Pugliese L, Montorsi M,**
1492 **Rasica L, and Marzorati M.** Aerobic Fitness Affects the Exercise Performance
1493 Responses to Nitrate Supplementation. *Medicine and science in sports and exercise*
1494 47: 1643-1651, 2015.

1495 177. **Punkt K, Fritzsche M, Stockmar C, Hepp P, Josten C, Wellner M,**
1496 **Schering S, and Buchwalow IB.** Nitric oxide synthase in human skeletal muscles
1497 related to defined fibre types. *Histochemistry and cell biology* 125: 567-573, 2006.

1498 178. **Rassaf T, Bryan NS, Kelm M, and Feelisch M.** Concomitant presence of N-
1499 nitroso and S-nitroso proteins in human plasma. *Free Radical Biology and Medicine*
1500 33: 1590-1596, 2002.

1501 179. **Rassaf T, Heiss C, Hendgen-Cotta U, Balzer J, Matern S, Kleinbongard P,**
1502 **Lee A, Lauer T, and Kelm M.** Plasma nitrite reserve and endothelial function in the
1503 human forearm circulation. *Free Radical Biology and Medicine* 41: 295-301, 2006.

1504 180. **Rassaf T, Lauer T, Heiss C, Balzer J, Mangold S, Leyendecker T, Rottler**
1505 **J, Drexhage C, Meyer C, and Kelm M.** Nitric oxide synthase derived plasma nitrite
1506 predicts exercise capacity. *Br J Sports Med* 41: 669-673, 2007.

1507 181. **Rathod KS, Velmurugan S, and Ahluwalia A.** A 'green' diet-based approach
1508 to cardiovascular health? Is inorganic nitrate the answer? *Molecular Nutrition & Food*
1509 *Research* 60: 185-202, 2015.

1510 182. **Reddy YNV, Lewis GD, Shah SJ, LeWinter M, Semigran M, Davila-Roman**
1511 **VG, Anstrom K, Hernandez A, Braunwald E, Redfield MM, and Borlaug BA.**
1512 **INDIE-HFpEF (Inorganic Nitrite Delivery to Improve Exercise Capacity in Heart**

1513 Failure With Preserved Ejection Fraction): Rationale and Design. *Circulation Heart*
1514 *failure* 10, 2017.

1515 183. **Regensteiner JG, Hargarten ME, Rutherford RB, and Hiatt WR.** Functional
1516 benefits of peripheral vascular bypass surgery for patients with intermittent
1517 claudication. *Angiology* 44: 1-10, 1993.

1518 184. **Richardson G, Hicks SL, O'Byrne S, Frost MT, Moore K, Benjamin N, and**
1519 **McKnight GM.** The ingestion of inorganic nitrate increases gastric S-nitrosothiol
1520 levels and inhibits platelet function in humans. *Nitric Oxide* 7: 24-29, 2002.

1521 185. **Richardson RS, Noyszewski EA, Kendrick KF, Leigh JS, and Wagner PD.**
1522 Myoglobin O₂ desaturation during exercise. Evidence of limited O₂ transport. *The*
1523 *Journal of clinical investigation* 96: 1916-1926, 1995.

1524 186. **Richter EA and Hargreaves M.** Exercise, GLUT4, and skeletal muscle
1525 glucose uptake. *Physiological reviews* 93: 993-1017, 2013.

1526 187. **Rimer EG, Peterson LR, Coggan AR, and Martin JC.** Increase in Maximal
1527 Cycling Power With Acute Dietary Nitrate Supplementation. *International journal of*
1528 *sports physiology and performance* 11: 715-720, 2016.

1529 188. **Robbins J, Jones W, Duscha B, Allen J, Kraus W, Regensteiner J, Hiatt**
1530 **W, and Annex B.** Relationship between Leg Muscle Capillary Density and Peak
1531 Hyperemic Blood Flow with Endurance Capacity in Peripheral Artery Disease.
1532 *Journal of Applied Physiology* online before print, 2011.

1533 189. **Roberts LD, Ashmore T, McNally BD, Murfitt SA, Fernandez BO, Feelisch**
1534 **M, Lindsay R, Siervo M, Williams EA, Murray AJ, and Griffin JL.** Inorganic Nitrate
1535 Mimics Exercise-Stimulated Muscular Fiber-Type Switching and Myokine and
1536 gamma-Aminobutyric Acid Release. *Diabetes* 66: 674-688, 2017.

1537 190. **Rosca MG and Hoppel CL.** Mitochondria in heart failure. *Cardiovascular*
1538 *research* 88: 40-50, 2010.

1539 191. **Saavedra WF, Paolocci N, St John ME, Skaf MW, Stewart GC, Xie JS,**
1540 **Harrison RW, Zeichner J, Mudrick D, Marban E, Kass DA, and Hare JM.**
1541 Imbalance between xanthine oxidase and nitric oxide synthase signaling pathways
1542 underlies mechanoenergetic uncoupling in the failing heart. *Circulation research* 90:
1543 297-304, 2002.

1544 192. **Sacks FM, Svetkey LP, Vollmer WM, Appel LJ, Bray GA, Harsha D,**
1545 **Obarzanek E, Conlin PR, Miller ER, Simons-Morton DG, Karanja NM, and Lin**
1546 **PH.** Effects on blood pressure of reduced dietary sodium and the Dietary
1547 Approaches to Stop Hypertension (DASH) diet. DASH-Sodium Collaborative
1548 Research Group. *N Engl J Med* 344: 3-10, 2001.

1549 193. **Sandbakk SB, Sandbakk Ø, Peacock O, James P, Welde B, Stokes K,**
1550 **Böhlke N, and Tjønnå AE.** Effects of acute supplementation of L-arginine and
1551 nitrate on endurance and sprint performance in elite athletes. *Nitric Oxide* 48: 10-15,
1552 2015.

1553 194. **Santamaria P.** Nitrate in vegetables: Toxicity, content, intake and EC
1554 regulation. *J Sci Food Agric* 86: 10-17, 2006.

1555 195. **Schrage WG, Wilkins BW, Johnson CP, Eisenach JH, Limberg JK, Dietz**
1556 **NM, Curry TB, and Joyner MJ.** Roles of nitric oxide synthase and cyclooxygenase
1557 in leg vasodilation and oxygen consumption during prolonged low-intensity exercise
1558 in untrained humans. *Journal of Applied Physiology* 109: 768-777, 2010.

1559 196. **Services USDoHaH.** National Institutes of Health/National Heart, Lung, and
1560 Blood Institute DASH eating plan, edited by U.S. Department of Health and Human

1561 Services NIOH, Lung, and Blood Institute<, National High Blood Pressure
 1562 Education Program, 2003.

1563 197. **Shaltout HA, Eggebeen J, Marsh AP, Brubaker PH, Laurienti PJ,**
 1564 **Burdette JH, Basu S, Morgan A, Dos Santos PC, Norris JL, Morgan TM, Miller**
 1565 **GD, Rejeski WJ, Hawfield AT, Diz DI, Becton JT, Kim-Shapiro DB, and Kitzman**
 1566 **DW.** Effects of supervised exercise and dietary nitrate in older adults with controlled
 1567 hypertension and/or heart failure with preserved ejection fraction. *Nitric Oxide*, 2017.

1568 198. **Shannon OM, Duckworth L, Barlow MJ, Deighton K, Matu J, Williams EL,**
 1569 **Woods D, Xie L, Stephan BCM, Siervo M, and O'Hara JP.** Effects of Dietary
 1570 Nitrate Supplementation on Physiological Responses, Cognitive Function, and
 1571 Exercise Performance at Moderate and Very-High Simulated Altitude. *Front Physiol*
 1572 8: 401, 2017.

1573 199. **Shantsila E, Wrigley BJ, Blann AD, Gill PS, and Lip GY.** A contemporary
 1574 view on endothelial function in heart failure. *European journal of heart failure* 14:
 1575 873-881, 2012.

1576 200. **Sharma K and Kass DA.** Heart failure with preserved ejection fraction:
 1577 mechanisms, clinical features, and therapies. *Circ Res* 115: 79-96, 2014.

1578 201. **Shechter M, Matetzky S, Arad M, Feinberg MS, and Freemark D.** Vascular
 1579 endothelial function predicts mortality risk in patients with advanced ischaemic
 1580 chronic heart failure. *European journal of heart failure* 11: 588-593, 2009.

1581 202. **Shepherd AI, Gilchrist M, Winyard PG, Jones AM, Hallmann E,**
 1582 **Kazimierczak R, Rembialkowska E, Benjamin N, Shore AC, and Wilkerson DP.**
 1583 Effects of dietary nitrate supplementation on the oxygen cost of exercise and walking
 1584 performance in individuals with type 2 diabetes: A randomised, double blind,
 1585 placebo-controlled cross-over trial. *Free Radical Biology and Medicine* 86: 200-208.

1586 203. **Shiva S.** Nitrite: A Physiological Store of Nitric Oxide and Modulator of
1587 Mitochondrial Function. *Redox biology* 1: 40-44, 2013.

1588 204. **Shiva S, Huang Z, Grubina R, Sun J, Ringwood LA, MacArthur PH, Xu X,**
1589 **Murphy E, Darley-Usmar VM, and Gladwin MT.** Deoxymyoglobin Is a Nitrite
1590 Reductase That Generates Nitric Oxide and Regulates Mitochondrial Respiration.
1591 *Circulation research* 100: 654-661, 2007.

1592 205. **Shiva S, Rassaf T, Patel RP, and Gladwin MT.** The detection of the nitrite
1593 reductase and NO-generating properties of haemoglobin by mitochondrial inhibition.
1594 *Cardiovasc Res* 89: 566-573, 2011.

1595 206. **Shiva S, Sack MN, Greer JJ, Duranski M, Ringwood LA, Burwell L, Wang**
1596 **X, MacArthur PH, Shoja A, Raghavachari N, Calvert JW, Brookes PS, Lefer DJ,**
1597 **and Gladwin MT.** Nitrite augments tolerance to ischemia/reperfusion injury via the
1598 modulation of mitochondrial electron transfer. *J Exp Med* 204: 2089-2102, 2007.

1599 207. **Shoemaker MJ, Curtis AB, Vangsnes E, and Dickinson MG.** Triangulating
1600 Clinically Meaningful Change in the Six-minute Walk Test in Individuals with Chronic
1601 Heart Failure: A Systematic Review. *Cardiopulmonary Physical Therapy Journal* 23:
1602 5-15, 2012.

1603 208. **Singamsetty S, Watanabe Y, Guo L, Corey C, Wang Y, Tejero J, McVerry**
1604 **BJ, Gladwin MT, Shiva S, and O'Donnell CP.** Inorganic nitrite improves
1605 components of the metabolic syndrome independent of weight change in a murine
1606 model of obesity and insulin resistance. *J Physiol* 593: 3135-3145, 2015.

1607 209. **Sinha SS, Shiva S, and Gladwin MT.** Myocardial protection by nitrite:
1608 evidence that this reperfusion therapeutic will not be lost in translation. *Trends in*
1609 *cardiovascular medicine* 18: 163-172, 2008.

1610 210. **Sorlie D and Myhre K.** Effects of physical training in intermittent claudication.
1611 *Scand J Clin Lab Invest* 38: 217-222, 1978.

1612 211. **Spiegelhalder B, Eisenbrand G, and Preussmann R.** Influence of dietary
1613 nitrate on nitrite content of human saliva: possible relevance to in vivo formation of
1614 N-nitroso compounds. *Food Cosmet Toxicol* 14: 545-548, 1976.

1615 212. **Stabler T, A. K, Ham K, Jelesoff N, and Allen J.** Potential mechanisms for
1616 reduced delivery of nitric oxide to peripheral tissues in diabetes mellitus. *Annals of*
1617 *the New York Academy of Sciences* 1203: 101-106, 2010.

1618 213. **Stamler J, Jaraki O, Osborne J, Simon D, Keaney J, Vita J, Singel D,**
1619 **Valeri C, and Loscalzo J.** Nitric Oxide Circulates in Mammalian Plasma Primarily as
1620 an S-Nitroso Adduct of Serum Albumin. *PNAS* 89: 7674-7677, 1992.

1621 214. **Sullivan M, Green H, and Cobb F.** Skeletal muscle biochemistry and
1622 histology in ambulatory patients with long-term heart failure. *Circulation* 81: 518-527,
1623 1990.

1624 215. **Sullivan MJ, Green HJ, and Cobb FR.** Altered skeletal muscle metabolic
1625 response to exercise in chronic heart failure. Relation to skeletal muscle aerobic
1626 enzyme activity. *Circulation* 84: 1597-1607, 1991.

1627 216. **Sullivan MJ, Green HJ, and Cobb FR.** Skeletal muscle biochemistry and
1628 histology in ambulatory patients with long-term heart failure. *Circulation* 81: 518-527,
1629 1990.

1630 217. **Swank AM, Horton J, Fleg JL, Fonarow GC, Keteyian S, Goldberg L,**
1631 **Wolfel G, Handberg EM, Bensimhon D, Illiou MC, Vest M, Ewald G, Blackburn**
1632 **G, Leifer E, Cooper L, and Kraus WE.** Modest increase in peak VO₂ is related to
1633 better clinical outcomes in chronic heart failure patients: results from heart failure

1634 and a controlled trial to investigate outcomes of exercise training. *Circulation Heart*
1635 *failure* 5: 579-585, 2012.

1636 218. **Taddei S, Virdis A, Mattei P, Ghiadoni L, Gennari A, Fasolo CB, Sudano I,**
1637 **and Salvetti A.** Aging and endothelial function in normotensive subjects and patients
1638 with essential hypertension. *Circulation* 91: 1981-1987, 1995.

1639 219. **Tanaka Y, Poole DC, and Kano Y.** pH Homeostasis in Contracting and
1640 Recovering Skeletal Muscle: Integrated Function of the Microcirculation with the
1641 Interstitium and Intramyocyte Milieu. *Current topics in medicinal chemistry* 16: 2656-
1642 2663, 2016.

1643 220. **Thomas GD, Hansen J, and Victor RG.** Inhibition of alpha 2-adrenergic
1644 vasoconstriction during contraction of glycolytic, not oxidative, rat hindlimb muscle.
1645 *The American journal of physiology* 266: H920-929, 1994.

1646 221. **Thompson C, Vanhatalo A, Jell H, Fulford J, Carter J, Nyman L, Bailey**
1647 **SJ, and Jones AM.** Dietary nitrate supplementation improves sprint and high-
1648 intensity intermittent running performance. *Nitric Oxide* 61: 55-61, 2016.

1649 222. **Thompson C, Wylie LJ, Blackwell JR, Fulford J, Black MI, Kelly J,**
1650 **McDonagh ST, Carter J, Bailey SJ, Vanhatalo A, and Jones AM.** Influence of
1651 dietary nitrate supplementation on physiological and muscle metabolic adaptations to
1652 sprint interval training. *Journal of applied physiology (Bethesda, Md : 1985)* 122:
1653 642-652, 2017.

1654 223. **Thompson KG, Turner L, Prichard J, Dodd F, Kennedy DO, Haskell C,**
1655 **Blackwell JR, and Jones AM.** Influence of dietary nitrate supplementation on
1656 physiological and cognitive responses to incremental cycle exercise. *Respiratory*
1657 *physiology & neurobiology* 193: 11-20, 2014.

1658 224. **Totzeck M, Hendgen-Cotta UB, Rammos C, Frommke L-M, Knackstedt C,**
1659 **Predel H-G, Kelm M, and Rassaf T.** Higher endogenous nitrite levels are
1660 associated with superior exercise capacity in highly trained athletes. *Nitric Oxide* 27:
1661 75-81, 2012.

1662 225. **Tsai AG, C. JP, and Intaglietta M.** Oxygen Gradients in the Microcirculation.
1663 *Physiological reviews* 83: 933-963, 2003.

1664 226. **Tschakovsky ME and Joyner MJ.** Nitric oxide and muscle blood flow in
1665 exercise. *Applied physiology, nutrition, and metabolism = Physiologie appliquee,*
1666 *nutrition et metabolisme* 33: 151-161, 2008.

1667 227. **U.S. Department of Health and Human Services USDHA.** U.S. Department
1668 of Health and Human Services and U.S. Department of Agriculture Dietary
1669 Guidelines for Americans. Washington DC: U.S. Govt. Printing Office,, 2005.

1670 228. **Vanhatalo A, Bailey SJ, Blackwell JR, DiMenna FJ, Pavey TG, Wilkerson**
1671 **DP, Benjamin N, Winyard PG, and Jones AM.** Acute and chronic effects of dietary
1672 nitrate supplementation on blood pressure and the physiological responses to
1673 moderate-intensity and incremental exercise. *American journal of physiology*
1674 *Regulatory, integrative and comparative physiology* 299: R1121-1131, 2010.

1675 229. **Vanhatalo A, Fulford J, Bailey SJ, Blackwell JR, Winyard PG, and Jones**
1676 **AM.** Dietary nitrate reduces muscle metabolic perturbation and improves exercise
1677 tolerance in hypoxia. *The Journal of Physiology* 589: 5517-5528, 2011.

1678 230. **Vescovo G, Volterrani M, Zennaro R, Sandri M, Ceconi C, Lorusso R,**
1679 **Ferrari R, Ambrosio GB, and Dalla Libera L.** Apoptosis in the skeletal muscle of
1680 patients with heart failure: investigation of clinical and biochemical changes. *Heart*
1681 84: 431-437, 2000.

- 1682 231. **Vollestad NK, Vaage O, and Hermansen L.** Muscle glycogen depletion
1683 patterns in type I and subgroups of type II fibres during prolonged severe exercise in
1684 man. *Acta physiologica Scandinavica* 122: 433-441, 1984.
- 1685 232. **Webb A, Bond R, McLean P, Uppal R, Benjamin N, and Ahluwalia A.**
1686 Reduction of nitrite to nitric oxide during ischemia protects against myocardial
1687 ischemia-reperfusion damage. *Proceedings of the National Academy of Sciences of*
1688 *the United States of America* 101: 13683-13688, 2004.
- 1689 233. **Webb AJ, Patel N, Loukogeorgakis S, Okorie M, Aboud Z, Misra S,**
1690 **Rashid R, Miall P, Deanfield J, Benjamin N, MacAllister R, Hobbs AJ, and**
1691 **Ahluwalia A.** Acute Blood Pressure Lowering, Vasoprotective, and Antiplatelet
1692 Properties of Dietary Nitrate via Bioconversion to Nitrite. *Hypertension* 51: 784-790,
1693 2008.
- 1694 234. **Weitzberg E and Lundberg JO.** Novel Aspects of Dietary Nitrate and Human
1695 Health. *Annual Review of Nutrition* 33: 129-159, 2013.
- 1696 235. **Wessels B, Ciapaite J, van den Broek NM, Nicolay K, and Prompers JJ.**
1697 Metformin impairs mitochondrial function in skeletal muscle of both lean and diabetic
1698 rats in a dose-dependent manner. *PLoS One* 9: e100525, 2014.
- 1699 236. **Whitfield J, Gamu D, Heigenhauser GJF, van Loon LJC, Spriet LL,**
1700 **Tupling AR, and Holloway GP.** Beetroot Juice Increases Human Muscle Force
1701 Without Changing Ca²⁺-handling Proteins. *Medicine and science in sports and*
1702 *exercise*, 2017.
- 1703 237. **Widmer RJ and Lerman A.** Endothelial dysfunction and cardiovascular
1704 disease. *Global Cardiology Science & Practice* 2014: 291-308, 2014.

1705 238. **Wilkerson DP, Hayward GM, Bailey SJ, Vanhatalo A, Blackwell JR, and**
1706 **Jones AM.** Influence of acute dietary nitrate supplementation on 50 mile time trial
1707 performance in well-trained cyclists. *Eur J Appl Physiol* 112: 4127-4134, 2012.

1708 239. **Williams AD, Selig S, Hare DL, Hayes A, Krum H, Patterson J, Geerling**
1709 **RH, Toia D, and Carey MF.** Reduced exercise tolerance in CHF may be related to
1710 factors other than impaired skeletal muscle oxidative capacity. *Journal of cardiac*
1711 *failure* 10: 141-148, 2004.

1712 240. **Woessner M, Smoliga JM, Tarzia B, Stabler T, Van Bruggen M, and Allen**
1713 **JD.** A stepwise reduction in plasma and salivary nitrite with increasing strengths of
1714 mouthwash following a dietary nitrate load. *Nitric Oxide* 54: 1-7, 2016.

1715 241. **World Health Organization.** Global Report on Diabetes, 2016.

1716 242. **Wylie L, Bailey S, Kelly J, Blackwell J, Vanhatalo A, and Jones A.**
1717 Influence of beetroot juice supplementation on intermittent exercise performance.
1718 *Eur J Appl Physiol* 116: 415-425, 2015.

1719 243. **Wylie L, Mohr M, Krstrup P, Jackman S, Ermidis G, Kelly J, Black M,**
1720 **Bailey S, Vanhatalo A, and Jones A.** Dietary nitrate supplementation improves
1721 team sport-specific intense intermittent exercise performance. *Eur J Appl Physiol*
1722 113: 1673-1684, 2013.

1723 244. **Wylie LJ, Kelly J, Bailey SJ, Blackwell JR, Skiba PF, Winyard PG,**
1724 **Jeukendrup AE, Vanhatalo A, and Jones AM.** Beetroot juice and exercise:
1725 pharmacodynamic and dose-response relationships. *Journal of Applied Physiology*
1726 115: 325-336, 2013.

1727 245. **Wylie LJ, Ortiz de Zavallos J, Isidore T, Nyman L, Vanhatalo A, Bailey SJ,**
1728 **and Jones AM.** Dose-dependent effects of dietary nitrate on the oxygen cost of

1729 moderate-intensity exercise: Acute vs. chronic supplementation. *Nitric Oxide* 57: 30-
1730 39, 2016.

1731 246. **Zamani P, Rawat D, Shiva-Kumar P, Geraci S, Bhuva R, Konda P,**
1732 **Doulias P-T, Ischiropoulos H, Townsend RR, Margulies KB, Cappola TP, Poole**
1733 **DC, and Chirinos JA.** Effect of Inorganic Nitrate on Exercise Capacity in Heart
1734 Failure With Preserved Ejection Fraction. *Circulation* 131: 371-380, 2015.

1735 247. **Zamani P, Tan V, Soto-Calderon H, Beraun M, Brandimarto JA, Trieu L,**
1736 **Varakantam S, Doulias PT, Townsend RR, Chittams J, Margulies KB, Cappola**
1737 **TP, Poole DC, Ischiropoulos H, and Chirinos JA.** Pharmacokinetics and
1738 Pharmacodynamics of Inorganic Nitrate in Heart Failure With Preserved Ejection
1739 Fraction. *Circulation research* 120: 1151-1161, 2017.

1740 248. **Zetterquist S.** The effect of active training on the nutritive blood flow in
1741 exercising ischemic legs. *Scand J Clin Lab Invest* 25: 101-111, 1970.

1742 249. **Zweier J, Wang P, Samouilov A, and Kuppusamy P.** Enzyme-independent
1743 formation of nitric oxide in biological tissues. *Nature medicine* 8: 804-809, 1995.

1744

Figure Legends

Figure 1: Nitrate-Nitrite-Nitric Oxide Formation/Recycle Pathways.

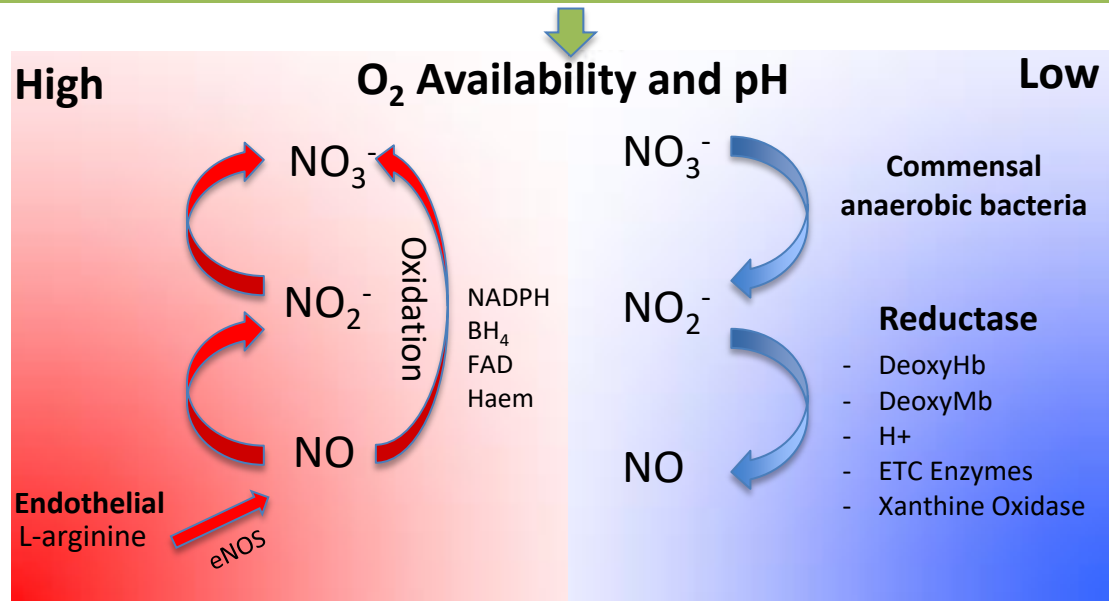
In the presence of oxygen endothelial nitric oxide synthase (eNOS) catalyzes the oxidation L-arginine to NO. NO may also be rapidly oxidized to nitrite (NO_2^-) and nitrate (NO_3^-). A secondary source of vascular NO is via diet. Consumption of food stuffs high in inorganic nitrate (green leafy vegetables, beetroot) have been shown to increase plasma nitrate which can be secreted in saliva and reduced to nitrite by commensal bacteria in the mouth. Nitrite can then be further reduced to NO (and other biologically active nitrogen oxides) via several mechanisms which are expedited under hypoxic conditions. Hence, although some of the circulating nitrate and nitrite are excreted in the kidneys they are also able to be recycled back to NO

Adapted from (6)

Figure 2: Peripheral Tissue Maladaptation's in Cardiovascular Disease Populations and Potential Therapeutic benefits of Inorganic Nitrate Supplementation

Dietary Sources

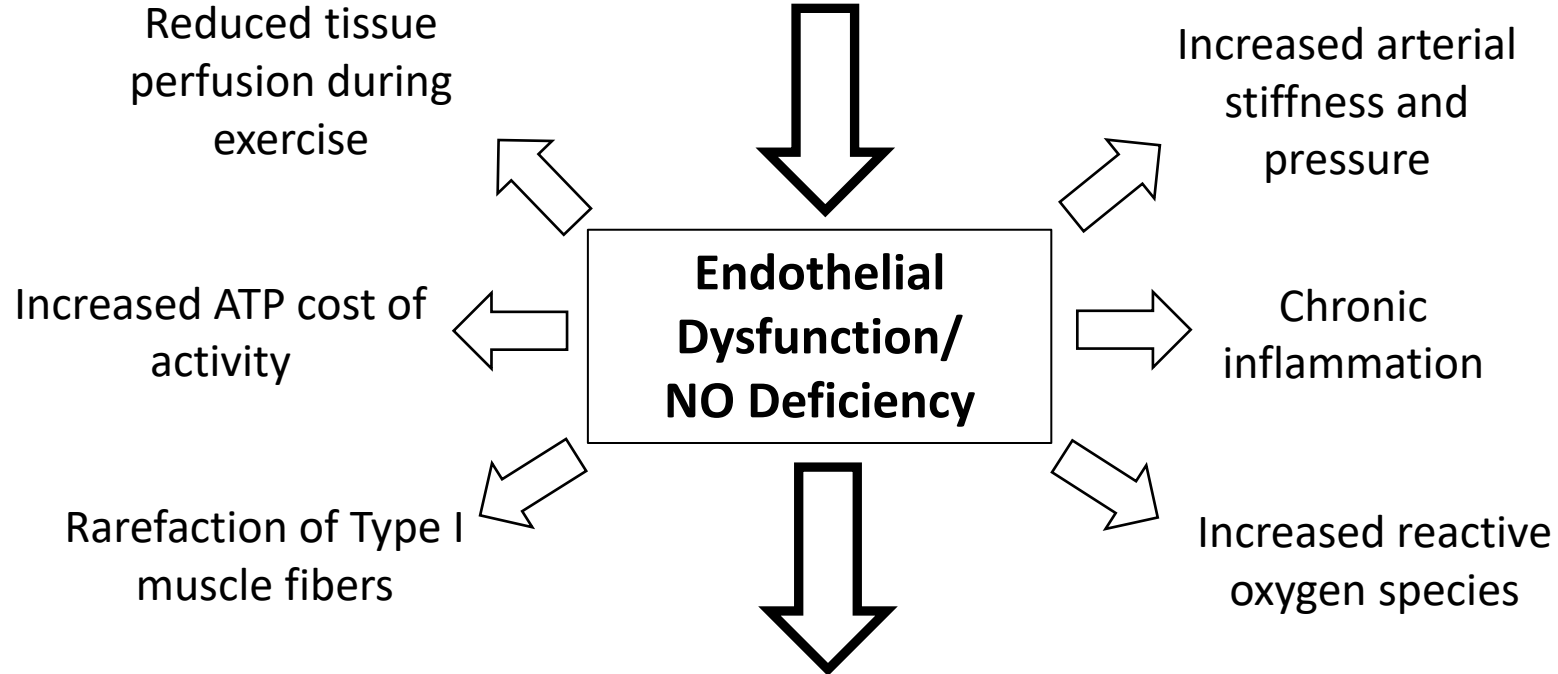
Celery, Lettuce, Beetroot, Spinach, Rocket, Water Cress



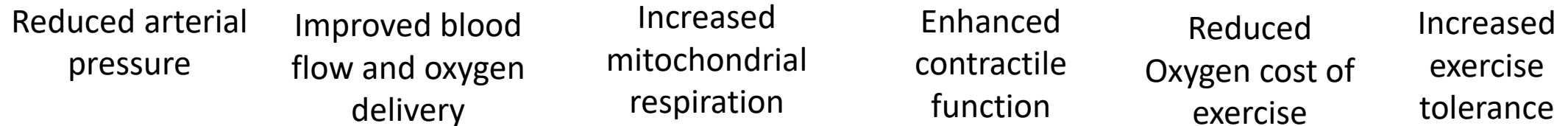
Biological Actions

Vasodilation, Ca^{2+} Handling, Glucose Uptake, Cellular Respiration, Contractile function, Arterial Pressure

Cardiovascular Disease



Dietary Nitrate Supplementation



CHF type	Author	N	Duration	Design	Dose/Administration	Exercise Outcomes
HFpEF	Zamani, 2015	17	Acute	Double-blind, randomized, crossover	Beetroot Juice-12.9mmol Nitrate	No change in maximal exercise efficiency Increase in VO ₂ peak (p=0.005) Increase in time to exhaustion (p=0.02)
	Eggebeen, 2016	18	Acute	A: Cross-over design	Beetroot Juice-6.1mmol Nitrate	No change in sub-max time to exhaustion
			Chronic	B: All treated	Beetroot Juice 7 days-6.1mmol Nitrate	Increase in sub-maximal time to exhaustion (p=0.02)
	Zamani, 2017	12	Chronic	Single Blind	Potassium Nitrate 7days 12mmol <i>followed by</i> Potassium Nitrate 7days 18mmol	No change in VO ₂ peak Increase in Time to exhaustion: (p=0.002)
HFrEF	Hirai, 2017	10	Chronic	Double-blind, randomized crossover	Beetroot Juice 9 days-12.9mmol Nitrate	No change in exercise performance measures